

hispanicfederation

Taking Hispanic causes to heart

LatinoVictory Foundation

BSP, research





SURVEY OF LATINO VOTERS IN BATTLEGROUND STATES

BSP. Iresearch

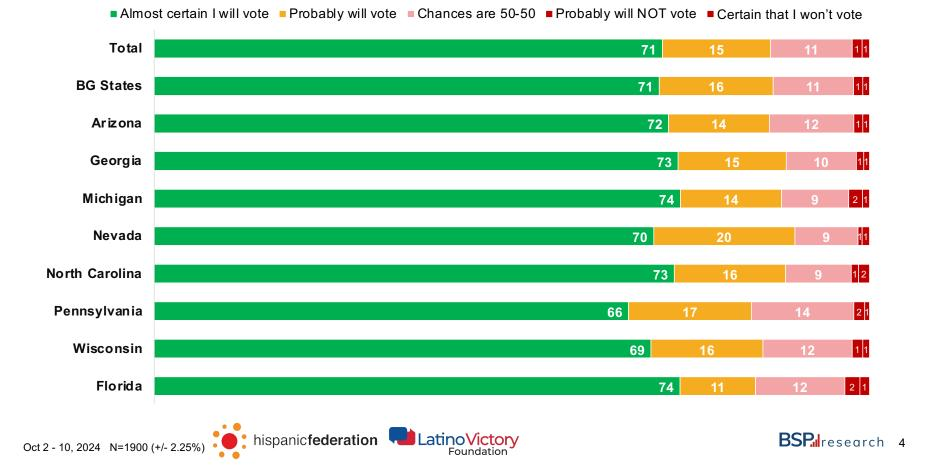
October 15, 2024

Battleground Survey of Latino Registered Voters

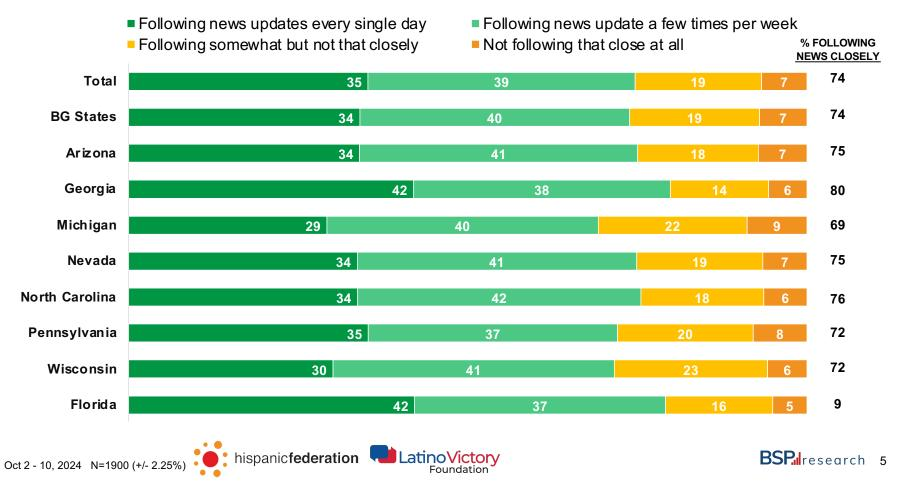
- Today's poll is part 2 of a larger project focusing on battlegrounds following a national poll of Latino voters
- Total N= 1900 Latino registered voters
 - > N=300 in AZ, PA, FL
 - > N=200 in GA, MI, NV, NC, WI
- > Overall margin of error +/- 2.25%
- Field Dates: October 2–10, 2024
- English or Spanish, according to preference
- Mixed mode: live telephone, text-invites, online panels



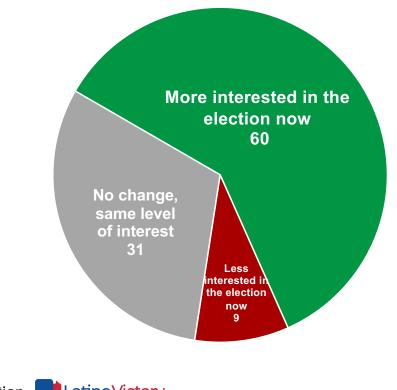
Thinking ahead to the general election for President in November 2024, what would you say the chances are that you will vote?



How closely have you been following news and information related to the 2024 presidential election?



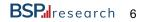
Since President Joe Biden has dropped out of the race and Vice President Kamala Harris has become the new Democratic nominee, would you say you have become more interested or less interested in the 2024 election?



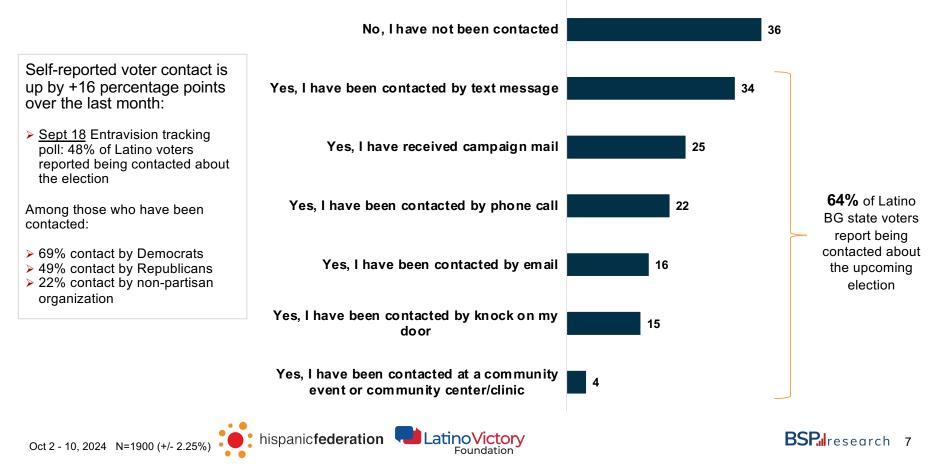
Latino interest in 2024 election

Key groups reporting	<u>g higher interest</u>
	<u>a higher interest</u> <u>60%</u> <u>60%</u> <u>60%</u> <u>65%</u> <u>62%</u> <u>64%</u> <u>67%</u> <u>62%</u> <u>61%</u> <u>66%</u> <u>63%</u> <u>64%</u> <u>60%</u>

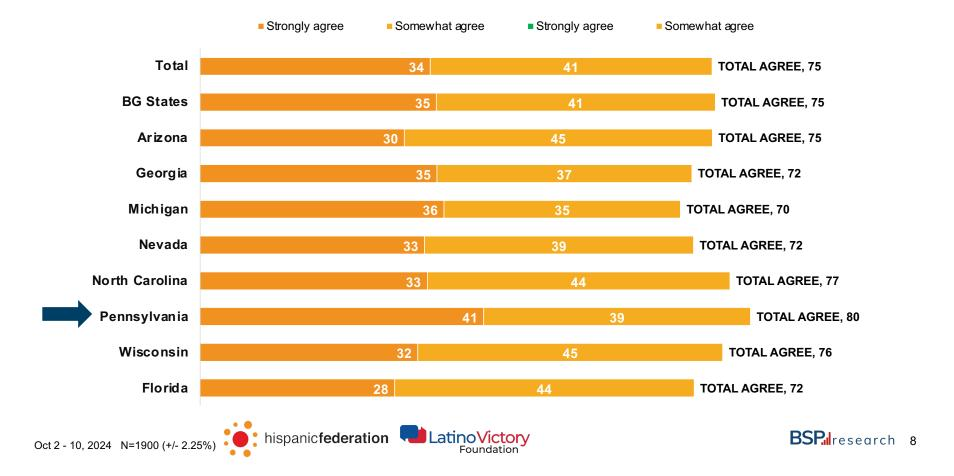




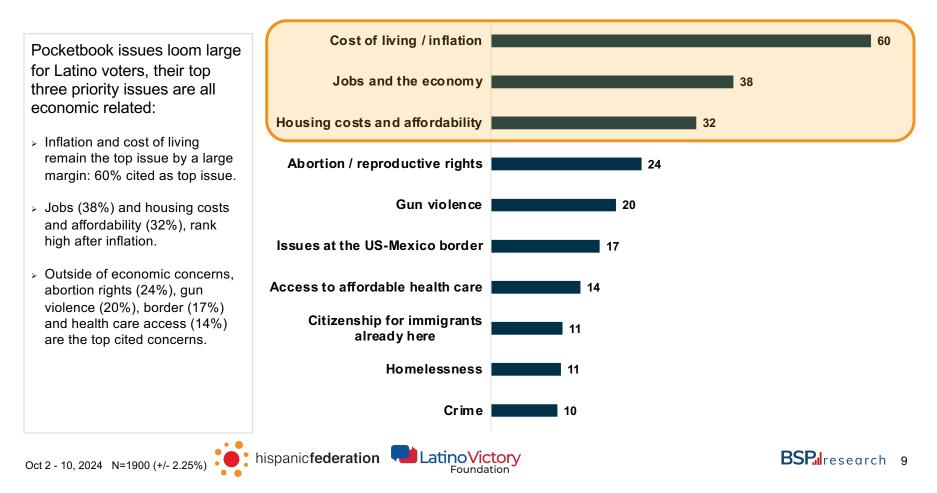
So far in 2024, has anyone from a political party, campaign or any other organization contacted you and asked you to register or vote? Either by phone, text, email, or maybe in-person? Select (All that apply)



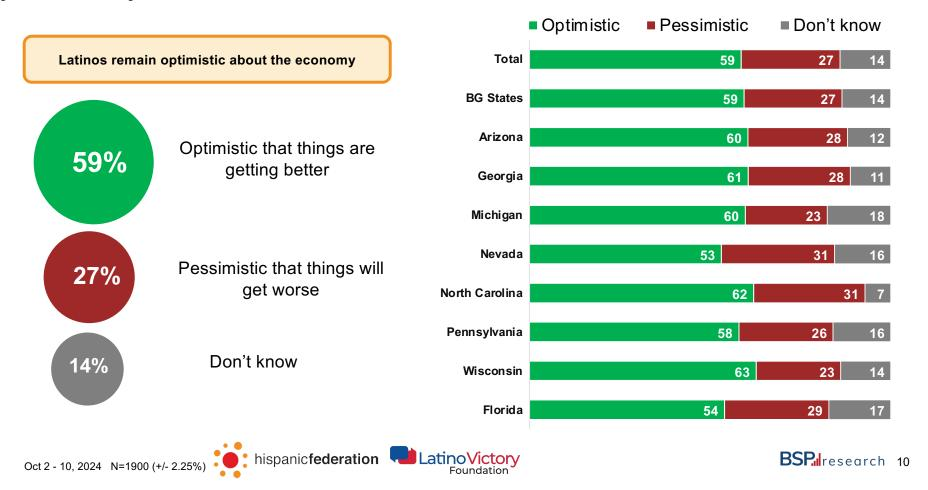
How much do you agree or disagree with: Candidates are making an effort to reach out to me and ask for my vote



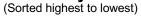
Thinking about things nationwide, what are the most important issues facing the United States that our elected officials should address? (Select up to three. Sorted highest to lowest)

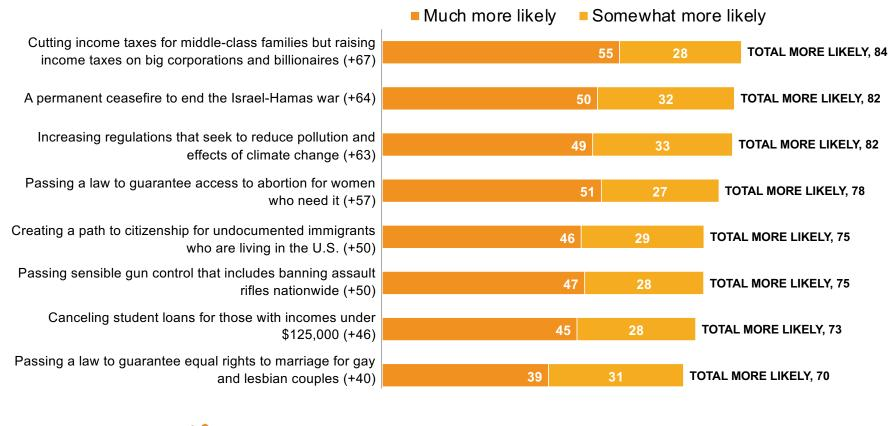


When you think about the next few years and your family's income, savings, and jobs, how would you describe yourself?



Here are some policies that candidates running for office in 2024 might support. Would you be more likely or less likely to vote for a candidate if they support:





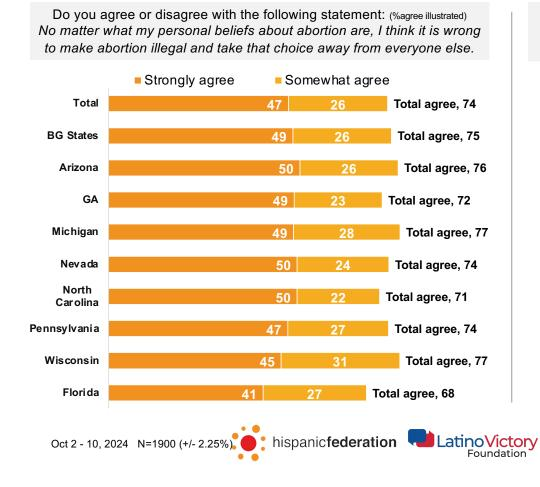


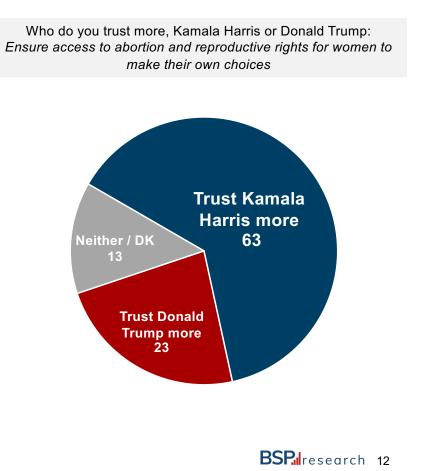




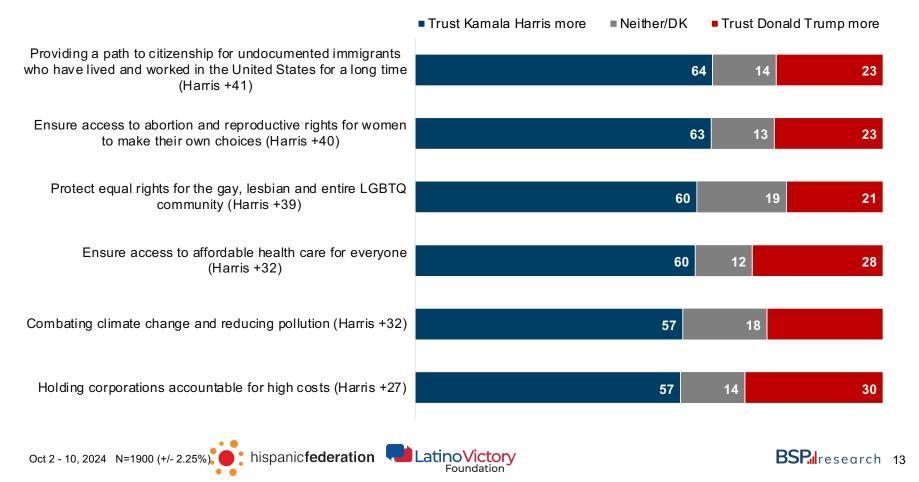
Oct 2 - 10, 2024 N=1900 (+/- 2,25%)

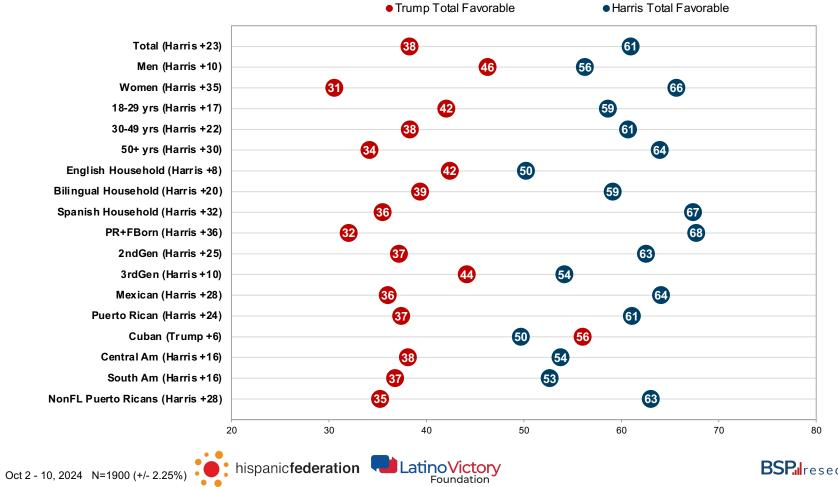
On abortion and reproductive rights Latinos oppose taking away reproductive freedoms from others, and trust Kamala Harris by a +40 percent margin to address this issue



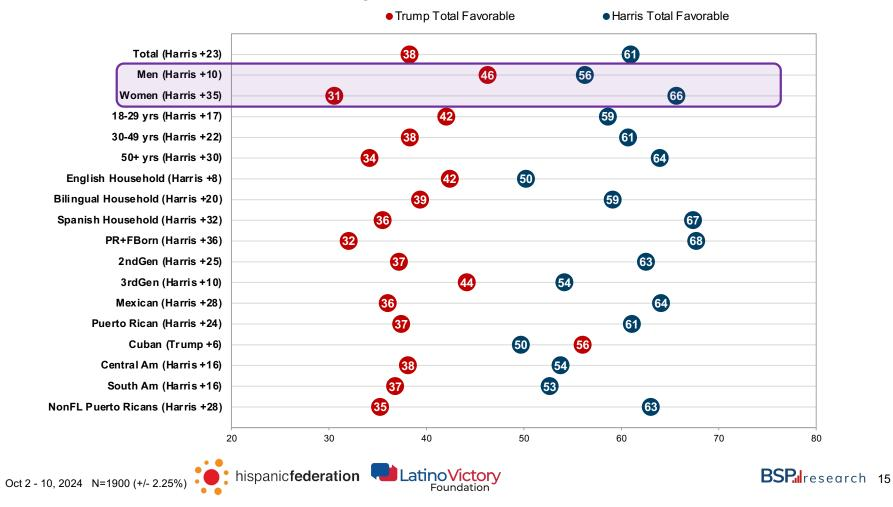


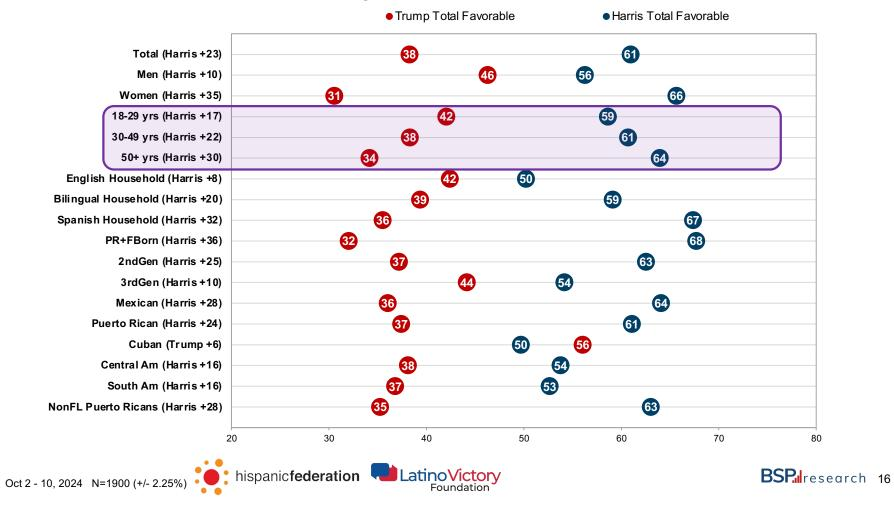
Thinking about different policy issues, please indicate who you trust more on each policy issue, Kamala Harris or Donald Trump.

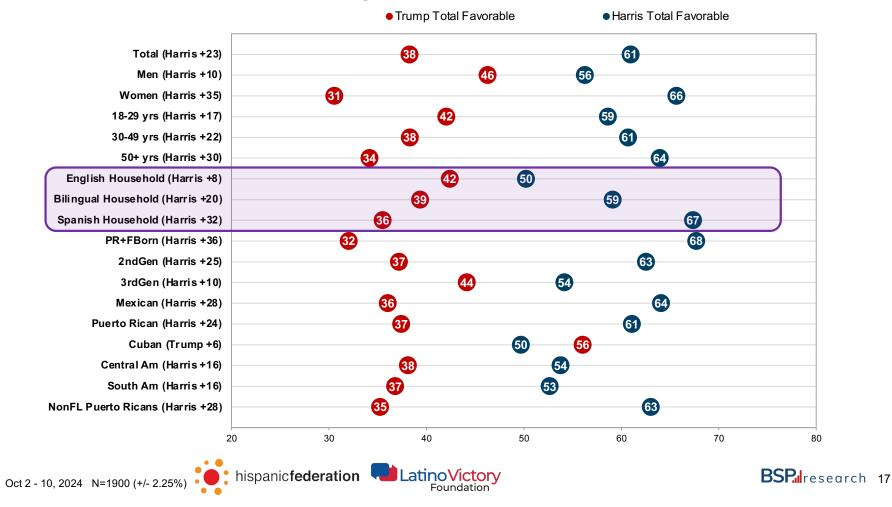




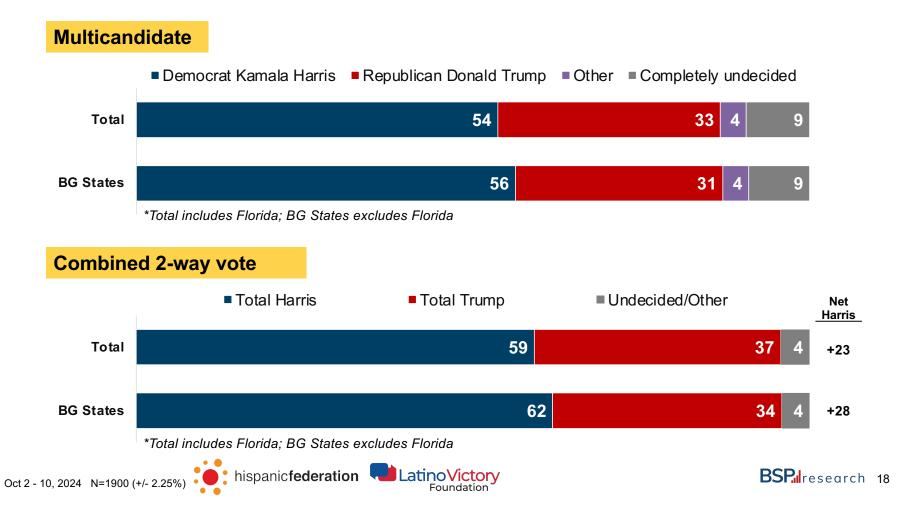
BSP research 14







Latino Presidential Vote Choice as of October 15, 2024



Latino Presidential Vote Choice as of October 15, 2024

Q11: Thinking about the 2024 Presidential election, do you plan to vote for Democrat Kamala Harris, Republican Donald Trump, Green Party Jill Stein, Independent Cornell West, or someone else?

	Total	EnglishHH	BilingualHH	SpanishHH
Democrat Kamala Harris	54	46	53	57
Republican Donald Trump	33	38	36	29
Green Party Jill Stein	1	1	1	1
Independent Cornell West	1	1	1	1
Will vote for someone else	2	3	1	1
Completely undecided	9	10	7	11

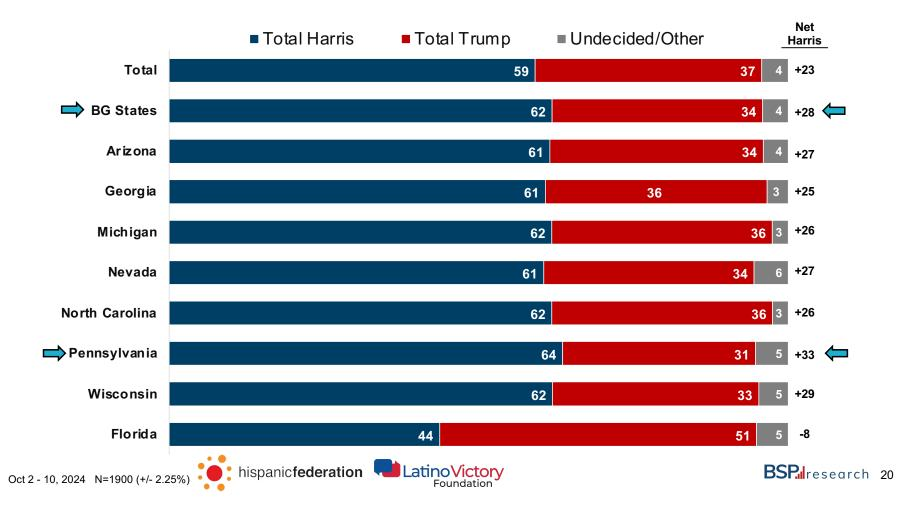
Presidential Combined 2-party vote	Presidential	l Combined 2-party vote	
------------------------------------	--------------	-------------------------	--

	Total	EnglishHH	BilingualHH	SpanishHH
Total Harris	59	51	57	64
Total Trump	37	42	40	32
Undecided/Other	4	7	3	4

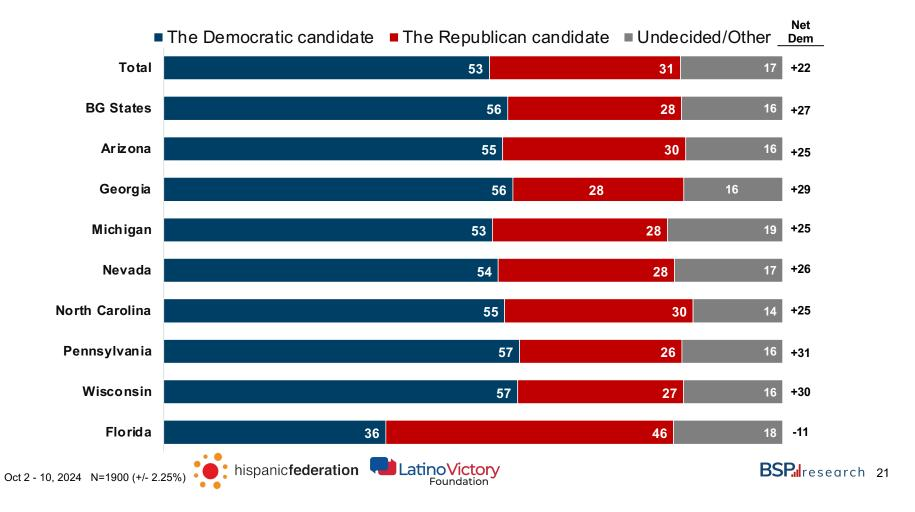




Latino Presidential Vote Choice by State – October 15, 2024



Latino Congressional Vote Choice







SURVEY OF LATINO VOTERS IN BATTLEGROUND STATES

BSP. Iresearch

October 15, 2024