

October 2 – 10, 2024 N=1900 (+/- 2.25%)

Total	Men	Women	EnglishHH	BilingualHH	SpanishHH	<=HS	SomeColl	4yrDeg
Respondents N= 1900	985	907	415	601	884	715	661	524

Q1: Many people are busy and don't get a chance to vote in every election. This year some people have said they are tired of politics and will not vote, while other people love following politics. Thinking ahead to the general election for President in November, 2024, what would you say the chances are that you will vote here in [STATE]?

	Total	Men	Women	EnglishHH	BilingualHH	SpanishHH	<=HS	SomeColl	4yrDeg
Almost certain I will vote	71	72	70	67	73	72	62	72	83
Probably will vote	15	15	16	15	14	16	18	15	11
Chances are 50-50	11	11	11	14	11	10	16	11	5
Probably will NOT vote	1	1	2	2	1	1	2	1	1
Certain that I won't vote	1	1	1	2	1	1	1	1	0

Q2: Do you plan to vote using:

	Total	Men	Women	EnglishHH	BilingualHH	SpanishHH	<=HS	SomeColl	4yrDeg
Vote-by-mail or absentee ballot	26	24	28	29	25	25	28	26	24
In-person early voting before election day	30	30	30	29	34	28	30	33	27
In-person voting on election day	44	45	42	42	41	47	43	41	49

Q3: When it comes to opportunities for you and your family to be successful, do you think things in our country are going in the right direction or are off on the wrong track?

	Total	Men	Women	EnglishHH	BilingualHH	SpanishHH	<=HS	SomeColl	4yrDeg
Right direction	38	39	37	26	37	45	40	32	44
Wrong track	50	51	49	61	54	43	45	56	49
Don't know	11	9	14	13	9	12	15	12	7

Q4: How closely have you been following news and information related to the 2024 presidential election?

Christian discoult mane for become forming memoral			о ино шош и ри						
	Total	Men	Women	EnglishHH	BilingualHH	SpanishHH	<=HS	SomeColl	4yrDeg
Following news updates every single day	35	38	33	29	33	40	28	34	46
Following news update a few times per week	39	41	38	37	49	34	38	41	38
Following somewhat but not that closely	19	15	22	21	13	21	22	20	12
Not following that close at all	7	6	7	13	5	5	11	5	4





October 2 – 10, 2024

N=1900 (+/- 2.25%)

Total	18-29	30-49	50+	M18-29	W18-29	M30-49	W30-49	M50+	W50+
Respondents N= 1900	528	946	426	322	203	486	455	177	249

Q1: Many people are busy and don't get a chance to vote in every election. This year some people have said they are tired of politics and will not vote, while other people love following politics. Thinking ahead to the general election for President in November, 2024, what would you say the chances are that you will vote here in [STATE]?

	Total	18-29	30-49	50+	M18-29	W18-29	M30-49	W30-49	M50+	W50+
Almost certain I will vote	71	59	74	77	60	60	76	72	84	73
Probably will vote	15	21	14	11	21	22	13	15	8	12
Chances are 50-50	11	16	10	10	17	14	9	10	8	11
Probably will NOT vote	1	2	1	1	2	3	1	1	0	2
Certain that I won't vote	1	1	1	1	1	1	1	1	0	2

Q2: Do you plan to vote using:

	Total	18-29	30-49	50+	M18-29	W18-29	M30-49	W30-49	M50+	W50+
Vote-by-mail or absentee ballot	26	26	23	32	28	24	20	25	28	35
In-person early voting before election day	30	37	29	24	33	42	29	29	28	22
In-person voting on election day	44	37	48	44	38	34	51	45	44	43

Q3: When it comes to opportunities for you and your family to be successful, do you think things in our country are going in the right direction or are off on the wrong track?

mong much										
	Total	18-29	30-49	50+	M18-29	W18-29	M30-49	W30-49	M50+	W50+
Right direction	38	40	38	37	45	32	35	41	39	36
Wrong track	50	49	52	49	45	56	56	47	52	46
Don't know	11	11	11	14	10	12	9	12	9	17

Q4: How closely have you been following news and information related to the 2024 presidential election?

	Total	18-29	30-49	50+	M18-29	W18-29	M30-49	W30-49	M50+	W50+
Following news updates every single day	35	29	36	40	28	30	40	33	49	34
Following news update a few times per week	39	46	39	34	49	40	39	39	31	35
Following somewhat but not that closely	19	17	18	21	15	19	15	22	15	24
Not following that close at all	7	8	6	6	7	10	7	6	5	6





October 2 – 10, 2024 N=190

N=1900 (+/- 2.25%)

Tot	tal	2ndGen	3rdGen	PR+FBorn	MX	PR	Cuban	CentAm	SouthAm	NonFL PRs	OthLat
Respondents N= 19	00	687	693	520	922	421	132	118	151	341	156

Q1: Many people are busy and don't get a chance to vote in every election. This year some people have said they are tired of politics and will not vote, while other people love following politics. Thinking ahead to the general election for President in November, 2024, what would you say the chances are that you will vote here in [STATE]?

	Total	2ndGen	3rdGen	PR+FBorn	MX	PR	Cuban	CentAm	SouthAm	NonFL PRs	OthLat
Almost certain I will vote	71	72	75	66	72	71	79	55	73	71	71
Probably will vote	15	16	12	18	17	13	9	16	13	12	18
Chances are 50-50	11	11	11	13	9	14	7	24	12	14	11
Probably will NOT vote	1	1	1	2	1	2	2	3	1	2	0
Certain that I won't vote	1	1	1	1	1	1	2	3	1	1	1

Q2: Do you plan to vote using:

	Total	2ndGen	3rdGen	PR+FBorn	MX	PR	Cuban	CentAm	SouthAm	NonFL PRs	OthLat
Vote-by-mail or absentee ballot	26	25	28	25	28	22	23	26	25	22	28
In-person early voting before election day	30	32	30	27	28	30	34	40	34	30	27
In-person voting on election day	44	43	41	48	44	48	43	35	41	49	45

Q3: When it comes to opportunities for you and your family to be successful, do you think things in our country are going in the right direction or are off on the wrong track?

	Total	2ndGen	3rdGen	PR+FBorn	MX	PR	Cuban	CentAm	SouthAm	NonFL PRs	OthLat
Right direction	38	37	33	47	41	36	32	38	37	36	37
Wrong track	50	51	58	39	48	53	62	45	50	53	49
Don't know	11	12	9	14	11	11	7	18	14	11	14

Q4: How closely have you been following news and information related to the 2024 presidential election?

	Total	2ndGen	3rdGen	PR+FBorn	MX	PR	Cuban	CentAm	SouthAm	NonFL PRs	OthLat
Following news updates every single day	35	33	38	35	34	36	44	31	36	34	35
Following news update a few times per week	39	44	38	35	40	39	36	39	44	39	37
Following somewhat but not that closely	19	18	15	24	19	18	16	22	17	19	19
Not following that close at all	7	5	9	6	7	7	4	8	4	8	9





October 2 – 10, 2024 N=1900 (+/- 2.25%)

Q5: Since President Joe Biden has dropped out of the race and Vice President Kamala Harris has become the new Democratic nominee, would you say you have become more interested or less interested in the 2024 election?

	Total	Men	Women	EnglishHH	BilingualHH	SpanishHH	<=HS	SomeColl	4yrDeg
More interested in the election now	60	60	60	46	66	63	56	60	65
Less interested in the election now	9	8	10	12	10	7	11	10	5
No change, same level of interest	31	31	31	42	25	30	33	30	30

Q6: Thinking about things nationwide, what are the most important issues facing the United States that our elected officials should address? Select up to 3. (Sorted highest to lowest)

(Softed highest to lowest)									
	Total	Men	Women	EnglishHH	BilingualHH	SpanishHH	<=HS	SomeColl	4yrDeg
Cost of living / inflation	60	59	60	63	61	58	62	59	58
Jobs and the economy	38	42	34	33	38	41	40	37	36
Housing costs and affordability	32	30	35	34	32	32	35	32	30
Abortion / reproductive rights	24	20	27	29	23	22	21	27	23
Gun violence	20	19	20	15	18	23	21	19	18
Issues at the US-Mexico border	17	20	14	18	17	16	15	17	20
Access to affordable health care	14	12	16	15	14	13	14	14	15
Citizenship for immigrants already here	11	13	10	6	12	14	11	11	13
Homelessness	11	11	11	14	11	10	12	13	7
Crime	10	12	8	11	10	10	11	10	11
Protecting Social Security and Medicare	8	6	10	8	9	7	8	8	7
Climate change and the environment	7	7	8	8	8	7	6	8	9
Foreign wars in Israel and Ukraine	5	6	4	7	5	4	4	5	7
Protecting democracy and the right to vote	4	4	4	5	5	4	2	4	8
Reducing government spending	4	5	3	4	5	3	4	4	5
Discrimination / racial justice	4	4	4	4	4	4	3	4	5
K-12 primary education	3	3	3	2	4	2	2	3	3
Student loans and college affordability	2	3	2	2	3	2	2	3	3
Police brutality / police reform	2	2	2	2	2	2	2	2	3
Supreme Court and reforms	2	2	1	2	1	2	1	3	1
Something else	2	2	2	3	1	2	2	2	1
Foreign policy with Latin America	1	1	1	0	2	1	1	2	1



October 2 – 10, 2024 N=1900 (+/- 2.25%)

Q5: Since President Joe Biden has dropped out of the race and Vice President Kamala Harris has become the new Democratic nominee, would you say you have become more interested or less interested in the 2024 election?

	Total	18-29	30-49	50+	M18-29	W18-29	M30-49	W30-49	M50+	W50+
More interested in the election now	60	65	62	51	64	67	62	61	49	52
Less interested in the election now	9	10	9	8	10	10	9	8	4	11
No change, same level of interest	31	24	30	40	25	22	29	31	47	36

Q6: Thinking about things nationwide, what are the most important issues facing the United States that our elected officials should address? Select up to 3. (Sorted highest to lowest)

(Jorted Ingliest to Iowest)	Total	10 20	20.40	EQ.	N/10 20	W/10 20	N/20 /0	W20 40	NATO:	MEO:
	Total	18-29	30-49	50+	M18-29	W18-29	M30-49	W30-49	M50+	W50+
Cost of living / inflation	60	62	61	55	60	65	62	60	53	56
Jobs and the economy	38	37	39	38	43	29	42	35	43	35
Housing costs and affordability	32	32	36	25	32	33	32	40	20	29
Abortion / reproductive rights	24	28	23	20	22	38	20	26	18	22
Gun violence	20	23	17	21	21	26	17	18	22	20
Issues at the US-Mexico border	17	13	17	23	16	9	20	13	26	20
Access to affordable health care	14	12	14	16	12	13	11	17	13	17
Citizenship for immigrants already here	11	9	12	11	10	9	14	11	13	10
Homelessness	11	11	12	10	12	8	13	12	7	12
Crime	10	10	10	12	12	8	11	8	15	10
Protecting Social Security and Medicare	8	5	6	14	5	4	4	8	12	16
Climate change and the environment	7	7	7	7	6	8	7	8	7	8
Foreign wars in Israel and Ukraine	5	7	4	4	7	8	5	4	6	3
Protecting democracy and the right to vote	4	3	4	7	4	1	3	4	8	7
Reducing government spending	4	3	5	5	3	2	7	3	5	4
Discrimination / racial justice	4	5	4	2	4	6	3	5	3	2
K-12 primary education	3	4	3	2	3	3	3	3	2	3
Student loans and college affordability	2	4	2	1	4	5	2	2	2	1
Police brutality / police reform	2	3	2	2	3	3	2	2	2	1
Supreme Court and reforms	2	2	1	2	2	2	2	1	3	2
Something else	2	2	1	2	2	3	1	1	2	2
Foreign policy with Latin America	1	1	1	1	1	0	2	1	2	0



October 2 – 10, 2024 N=1900 (+/- 2.25%)

Q5: Since President Joe Biden has dropped out of the race and Vice President Kamala Harris has become the new Democratic nominee, would you say you have become more interested or less interested in the 2024 election?

	Total	2ndGen	3rdGen	PR+FBorn	MX	PR	Cuban	CentAm	SouthAm	NonFL PRs	OthLat
More interested in the election now	60	64	60	55	59	61	56	59	64	63	63
Less interested in the election now	9	9	9	10	8	9	14	14	7	9	11
No change, same level of interest	31	28	31	35	33	30	31	27	29	28	27

Q6: Thinking about things nationwide, what are the most important issues facing the United States that our elected officials should address? Select up to 3. (Sorted highest to lowest)

(Softed highest to lowest)											
	Total	2ndGen	3rdGen	PR+FBorn	MX	PR	Cuban	CentAm	SouthAm	NonFL PRs	OthLat
Cost of living / inflation	60	60	61	57	60	63	62	51	55	62	56
Jobs and the economy	38	40	35	40	38	35	35	48	37	34	42
Housing costs and affordability	32	34	31	32	32	33	34	29	28	34	36
Abortion / reproductive rights	24	25	29	15	24	24	24	17	27	24	19
Gun violence	20	21	16	22	19	21	18	22	21	21	20
Issues at the US-Mexico border	17	16	19	17	18	14	22	16	18	14	16
Access to affordable health care	14	14	14	14	14	15	14	18	18	16	8
Citizenship for immigrants already here	11	12	8	15	13	9	11	14	12	9	8
Homelessness	11	9	15	9	10	11	13	7	10	11	18
Crime	10	12	11	9	9	11	15	7	10	12	14
Protecting Social Security and Medicare	8	7	7	10	7	10	8	8	5	10	7
Climate change and the environment	7	8	8	6	8	7	7	5	9	7	5
Foreign wars in Israel and Ukraine	5	5	6	3	5	5	7	5	6	4	4
Protecting democracy and the right to vote	4	5	5	3	4	5	4	4	9	5	4
Reducing government spending	4	4	6	3	5	4	4	1	5	4	4
Discrimination / racial justice	4	4	4	4	4	4	2	6	4	4	7
K-12 primary education	3	2	4	3	3	4	1	3	3	4	3
Student loans and college affordability	2	3	3	1	2	3	1	3	3	3	2
Police brutality / police reform	2	3	2	2	2	3	1	4	0	4	3
Supreme Court and reforms	2	1	2	2	1	3	1	2	4	3	1
Something else	2	2	2	1	2	2	2	2	1	2	2
Foreign policy with Latin America	1	2	1	1	1	2	1	2	0	2	0





October 2 – 10, 2024 N=1900 (+/- 2.25%)

Q7: Overall, do you approve or disapprove of the way Joe Biden is handling his job as President?

	Total	Men	Women	EnglishHH	BilingualHH	SpanishHH	<=HS	SomeColl	4yrDeg
Strongly approve	23	21	25	16	25	25	23	18	28
Somewhat approve	28	26	30	25	26	30	27	30	27
Somewhat disapprove	21	21	21	22	21	21	24	22	15
Strongly disapprove	28	32	25	37	28	24	26	29	31
TOTAL APPROVE	51	47	55	41	51	55	50	49	55
TOTAL DISAPPROVE	49	53	45	59	49	45	50	51	45

Q8: So far in 2024, has anyone from a political party, campaign or any other organization contacted you and asked you to register or vote? Either by phone, text, email, or maybe in-person? Select all that apply.

	Total	Men	Women	EnglishHH	BilingualHH	SpanishHH	<=HS	SomeColl	4yrDeg
Yes, I have been contacted by text message	33	33	32	32	36	32	27	35	38
Yes, I have been contacted by phone call	20	21	20	16	24	20	16	21	25
Yes, I have been contacted by knock on my door	15	14	15	12	17	14	13	16	15
Yes, I have received campaign mail	23	24	22	25	26	21	17	27	28
Yes, I have been contacted by email	16	17	15	16	17	16	10	19	20
Yes, I have been contacted at a community event or community center/clinic	4	4	4	3	4	4	3	4	4
No, I have not been contacted	38	35	41	44	31	40	45	36	31

Q9: [If Q8 = contacted by any] And who have you been contacted by? Was it: Select all that apply.

	Total	Men	Women	EnglishHH	BilingualHH	SpanishHH	<=HS	SomeColl	4yrDeg
Someone from the Democratic Party	68	65	70	66	65	71	62	70	72
Someone from the Republican Party	49	51	46	51	50	48	45	54	48
Someone from a non-partisan or civic organization	21	17	25	26	18	20	23	20	18





October 2 – 10, 2024 N=1900 (+/- 2.25%)

Q7: Overall, do you approve or disapprove of the way Joe Biden is handling his job as President?

	Total	18-29	30-49	50+	M18-29	W18-29	M30-49	W30-49	M50+	W50+
Strongly approve	23	18	23	29	18	18	19	26	30	29
Somewhat approve	28	27	30	25	26	29	28	31	21	27
Somewhat disapprove	21	27	20	15	27	28	22	19	10	18
Strongly disapprove	28	27	27	31	29	25	31	23	39	27
TOTAL APPROVE	51	45	52	54	45	47	47	58	51	55
TOTAL DISAPPROVE	49	55	48	46	55	53	53	42	49	45

Q8: So far in 2024, has anyone from a political party, campaign or any other organization contacted you and asked you to register or vote? Either by phone, text, email, or maybe in-person? Select all that apply.

	Total	18-29	30-49	50+	M18-29	W18-29	M30-49	W30-49	M50+	W50+
Yes, I have been contacted by text message	33	38	33	28	37	39	32	33	31	27
Yes, I have been contacted by phone call	20	21	20	19	21	22	20	21	23	16
Yes, I have been contacted by knock on my door	15	15	15	13	13	17	15	16	13	13
Yes, I have received campaign mail	23	27	23	20	26	30	24	22	23	18
Yes, I have been contacted by email	16	18	16	14	19	17	18	15	14	14
Yes, I have been contacted at a community event or community center/clinic	4	4	4	4	5	4	3	4	3	5
No, I have not been contacted	38	28	39	47	30	27	37	41	41	50

Q9: [If Q8 = contacted by any] And who have you been contacted by? Was it: Select all that apply.

	Total	18-29	30-49	50+	M18-29	W18-29	M30-49	W30-49	M50+	W50+
Someone from the Democratic Party	68	60	71	73	57	63	70	72	71	74
Someone from the Republican Party	49	50	49	49	53	45	51	46	48	50
Someone from a non-partisan or civic organization	21	18	20	25	16	20	16	25	22	28



October 2 – 10, 2024 N=1900 (+/- 2.25%)

Q7: Overall, do you approve or disapprove of the way Joe Biden is handling his job as President?

	Total	2ndGen	3rdGen	PR+FBorn	MX	PR	Cuban	CentAm	SouthAm	NonFL PRs	OthLat
Strongly approve	23	18	23	28	23	25	20	22	20	27	24
Somewhat approve	28	32	22	30	29	26	23	33	25	27	30
Somewhat disapprove	21	21	23	19	22	19	16	26	24	19	20
Strongly disapprove	28	29	32	23	27	30	41	19	30	27	25
TOTAL APPROVE	51	51	45	58	51	52	43	55	45	54	55
TOTAL DISAPPROVE	49	49	55	42	49	48	57	45	55	46	45

Q8: So far in 2024, has anyone from a political party, campaign or any other organization contacted you and asked you to register or vote? Either by phone, text, email, or maybe in-person? Select all that apply.

	Total	2ndGen	3rdGen	PR+FBorn	MX	PR	Cuban	CentAm	SouthAm	NonFL PRs	OthLat
Yes, I have been contacted by text message	33	37	38	21	35	31	33	34	29	31	31
Yes, I have been contacted by phone call	20	22	21	18	23	14	11	21	25	14	23
Yes, I have been contacted by knock on my door	15	16	15	12	16	16	7	14	13	17	9
Yes, I have received campaign mail	23	27	27	14	23	26	20	20	24	28	21
Yes, I have been contacted by email	16	19	18	10	18	13	17	17	17	12	11
Yes, I have been contacted at a community event or community center/clinic	4	4	4	4	4	3	1	2	4	3	8
No, I have not been contacted	38	33	36	49	38	38	43	33	36	37	40

Q9: [If Q8 = contacted by any] And who have you been contacted by? Was it: Select all that apply.

	Total	2ndGen	3rdGen	PR+FBorn	MX	PR	Cuban	CentAm	SouthAm	NonFL PRs	OthLat
Someone from the Democratic Party	68	65	72	65	71	64	70	63	60	65	72
Someone from the Republican Party	49	51	48	49	50	48	41	44	56	46	52
Someone from a non-partisan or civic organization	21	20	15	30	22	16	11	25	22	17	23



October 2 – 10, 2024 N=1900 (+/- 2.25%)

Q10: For each of the following people or organizations, please indicate whether your overall opinion of them is very favorable, somewhat favorable, somewhat unfavorable, very unfavorable, if you have no opinion, or haven't heard enough to say.

Q10a. President Joe Biden

	Total	Men	Women	EnglishHH	BilingualHH	SpanishHH	<=HS	SomeColl	4yrDeg
Very favorable	23	20	27	18	24	26	23	21	27
Somewhat favorable	25	25	26	22	23	28	26	25	25
Somewhat unfavorable	14	15	14	15	18	12	14	16	12
Very unfavorable	31	36	27	39	31	28	28	33	33
No opinion	4	3	5	5	3	5	6	4	2
Haven't heard enough to say	2	2	2	2	1	2	3	1	1
TOTAL FAVORABLE	49	44	53	39	47	54	49	45	53
TOTAL UNFAVORABLE	45	51	41	54	48	40	42	50	45

Q10b. Former President Donald Trump

	Total	Men	Women	EnglishHH	BilingualHH	SpanishHH	<=HS	SomeColl	4yrDeg
Very favorable	24	30	19	26	24	24	24	23	27
Somewhat favorable	14	17	11	16	15	12	14	14	14
Somewhat unfavorable	13	13	14	9	12	17	15	12	14
Very unfavorable	43	36	50	42	44	43	38	47	45
No opinion	4	4	4	5	3	4	6	4	1
Haven't heard enough to say	1	2	1	2	1	1	2	1	1
TOTAL FAVORABLE	38	46	31	42	39	36	38	37	40
TOTAL UNFAVORABLE	56	48	64	51	56	59	53	59	58

Q10c. Vice President Kamala Harris

	Total	Men	Women	EnglishHH	BilingualHH	SpanishHH	<=HS	SomeColl	4yrDeg
Very favorable	39	34	43	33	38	42	39	36	41
Somewhat favorable	22	22	22	18	21	26	22	22	23
Somewhat unfavorable	9	9	9	11	9	8	10	9	8
Very unfavorable	25	29	20	31	27	20	21	28	27
No opinion	3	3	3	4	3	4	5	3	2
Haven't heard enough to say	2	2	2	3	2	1	3	2	0
TOTAL FAVORABLE	61	56	66	50	59	67	61	58	64
TOTAL UNFAVORABLE	34	38	29	43	37	28	31	37	34



October 2 – 10, 2024 N=1900 (+/- 2.25%)

Q10: For each of the following people or organizations, please indicate whether your overall opinion of them is very favorable, somewhat favorable, somewhat unfavorable, very unfavorable, if you have no opinion, or haven't heard enough to say.

Q10a. President Joe Biden

	Total	18-29	30-49	50+	M18-29	W18-29	M30-49	W30-49	M50+	W50+
Very favorable	23	18	23	30	18	19	17	28	30	31
Somewhat favorable	25	24	27	24	24	23	26	27	22	26
Somewhat unfavorable	14	19	14	10	19	19	15	12	7	13
Very unfavorable	31	32	31	31	33	31	36	26	38	26
No opinion	4	6	4	2	5	6	3	5	1	3
Haven't heard enough to say	2	2	2	2	1	3	2	2	2	2
TOTAL FAVORABLE	49	42	49	55	42	42	43	55	51	57
TOTAL UNFAVORABLE	45	51	45	41	52	50	52	38	45	38

Q10b. Former President Donald Trump

,	•										
		Total	18-29	30-49	50+	M18-29	W18-29	M30-49	W30-49	M50+	W50+
Very favorable		24	23	25	24	29	15	32	19	25	23
Somewhat favorable		14	19	13	10	21	16	16	11	12	9
Somewhat unfavorable		13	16	13	11	16	15	12	14	9	13
Very unfavorable		43	35	43	51	28	46	35	52	49	51
No opinion		4	5	4	3	4	6	4	4	2	3
Haven't heard enough to say		1	2	1	1	2	1	2	1	2	1
TOTAL FAVORABLE		38	42	38	34	50	31	47	29	38	32
TOTAL UNFAVORABLE		56	51	56	62	45	61	47	66	58	64

Q10c. Vice President Kamala Harris

	Total	18-29	30-49	50+	M18-29	W18-29	M30-49	W30-49	M50+	W50+
Very favorable	39	35	40	41	34	36	33	46	36	44
Somewhat favorable	22	24	21	23	22	27	23	19	20	25
Somewhat unfavorable	9	13	8	6	13	13	9	8	5	7
Very unfavorable	25	22	26	26	25	18	30	21	34	21
No opinion	3	5	3	3	5	4	3	4	3	2
Haven't heard enough to say	2	2	2	1	1	2	2	2	2	1
TOTAL FAVORABLE	61	59	61	64	56	63	56	65	56	69
TOTAL UNFAVORABLE	34	35	34	32	38	31	39	29	39	28



October 2 – 10, 2024 N=1900 (+/- 2.25%)

Q10: For each of the following people or organizations, please indicate whether your overall opinion of them is very favorable, somewhat favorable, somewhat unfavorable, very unfavorable, if you have no opinion, or haven't heard enough to say.

Q10a. President Joe Biden

	Total	2ndGen	3rdGen	PR+FBorn	MX	PR	Cuban	CentAm	SouthAm	NonFL PRs	OthLat
Very favorable	23	22	22	27	22	28	23	19	20	31	25
Somewhat favorable	25	27	20	29	29	21	15	25	18	21	29
Somewhat unfavorable	14	14	15	13	14	14	14	21	15	13	11
Very unfavorable	31	31	36	24	30	30	42	26	39	28	28
No opinion	4	4	4	4	3	5	4	6	7	5	5
Haven't heard enough to say	2	2	1	2	2	2	2	3	0	3	3
TOTAL FAVORABLE	49	49	43	56	51	49	38	44	39	52	53
TOTAL UNFAVORABLE	45	46	52	37	44	44	56	47	54	41	39

Q10b. Former President Donald Trump

	Total	2ndGen	3rdGen	PR+FBorn	MX	PR	Cuban	CentAm	SouthAm	NonFL PRs	OthLat
Very favorable	24	21	30	21	21	26	42	15	28	25	25
Somewhat favorable	14	16	14	11	15	11	14	23	9	10	15
Somewhat unfavorable	13	15	10	17	15	11	11	13	10	11	17
Very unfavorable	43	44	41	45	45	45	29	40	47	47	38
No opinion	4	4	4	5	3	5	3	8	4	5	4
Haven't heard enough to say	1	1	2	2	2	1	2	1	2	1	1
TOTAL FAVORABLE	38	37	44	32	36	37	56	38	37	35	40
TOTAL UNFAVORABLE	56	58	51	62	59	57	39	53	57	58	55

Q10c. Vice President Kamala Harris

	Total	2ndGen	3rdGen	PR+FBorn	MX	PR	Cuban	CentAm	SouthAm	NonFL PRs	OthLat
Very favorable	39	41	35	41	39	42	35	32	34	43	40
Somewhat favorable	22	22	19	27	25	19	14	22	19	20	25
Somewhat unfavorable	9	10	9	8	9	9	8	16	9	8	9
Very unfavorable	25	23	31	18	23	24	39	23	30	23	21
No opinion	3	3	3	4	3	4	1	6	9	4	2
Haven't heard enough to say	2	2	2	2	2	2	2	2	0	2	3
TOTAL FAVORABLE	61	63	54	68	64	61	50	54	53	63	65
TOTAL UNFAVORABLE	34	33	41	26	31	33	47	39	39	31	30







October 2 – 10, 2024 N=1900 (+/- 2.25%)

Q10d. Democratic Vice Presidential nominee Tim Walz

	Total	Men	Women	EnglishHH	BilingualHH	SpanishHH	<=HS	SomeColl	4yrDeg
Very favorable	25	22	29	19	25	28	23	23	31
Somewhat favorable	24	23	24	18	24	26	23	21	28
Somewhat unfavorable	11	13	9	11	13	10	11	13	9
Very unfavorable	20	23	17	26	22	15	17	21	23
No opinion	11	11	11	16	8	10	14	12	6
Haven't heard enough to say	9	8	10	10	8	10	13	10	3
TOTAL FAVORABLE	49	45	53	37	49	54	46	44	59
TOTAL UNFAVORABLE	31	36	25	36	35	25	27	34	32

Q10e. Republican Vice Presidential nominee JD Vance

	Total	Men	Women	EnglishHH	BilingualHH	SpanishHH	<=HS	SomeColl	4yrDeg
Very favorable	16	19	12	17	16	15	13	14	20
Somewhat favorable	17	19	16	16	18	18	16	17	20
Somewhat unfavorable	17	17	17	11	17	20	17	16	17
Very unfavorable	30	26	33	31	33	27	25	33	33
No opinion	11	11	12	15	9	11	15	10	6
Haven't heard enough to say	9	8	10	11	7	10	13	9	4
TOTAL FAVORABLE	33	38	28	33	34	32	29	32	40
TOTAL UNFAVORABLE	47	44	50	41	50	47	42	49	50

Q10f. The Hispanic Federation

	Total	Men	Women	EnglishHH	BilingualHH	SpanishHH	<=HS	SomeColl	4yrDeg
Very favorable	23	23	23	14	24	26	21	22	25
Somewhat favorable	25	25	24	18	27	26	24	23	27
Somewhat unfavorable	6	7	5	4	8	5	7	6	5
Very unfavorable	4	4	3	5	4	3	4	3	5
No opinion	17	18	17	28	15	14	17	20	15
Haven't heard enough to say	25	23	28	31	21	26	27	26	22
TOTAL FAVORABLE	47	48	47	32	51	52	46	46	53
TOTAL UNFAVORABLE	10	12	8	9	13	8	10	9	10







October 2 – 10, 2024 N=1900 (+/- 2.25%)

Q10d. Democratic Vice Presidential nominee Tim Walz

	Total	18-29	30-49	50+	M18-29	W18-29	M30-49	W30-49	M50+	W50+
Very favorable	25	19	26	30	19	21	20	32	29	30
Somewhat favorable	24	26	23	23	26	25	23	24	21	25
Somewhat unfavorable	11	14	11	8	15	13	14	7	9	8
Very unfavorable	20	18	19	23	18	17	23	16	29	19
No opinion	11	14	11	9	13	14	11	11	6	10
Haven't heard enough to say	9	10	10	7	9	11	9	11	6	8
TOTAL FAVORABLE	49	45	49	53	45	45	43	55	50	55
TOTAL UNFAVORABLE	31	32	30	31	34	29	37	23	38	27

Q10e. Republican Vice Presidential nominee JD Vance

	Total	18-29	30-49	50+	M18-29	W18-29	M30-49	W30-49	M50+	W50+
Very favorable	16	14	15	19	17	11	19	11	23	16
Somewhat favorable	17	17	18	16	19	14	20	16	16	17
Somewhat unfavorable	17	21	16	14	20	21	18	15	12	16
Very unfavorable	30	25	30	34	24	26	24	36	35	34
No opinion	11	14	11	10	11	17	11	10	8	10
Haven't heard enough to say	9	10	10	7	9	11	8	12	6	7
TOTAL FAVORABLE	33	31	33	35	36	25	39	27	38	33
TOTAL UNFAVORABLE	47	45	47	49	44	47	42	51	47	50

Q10f. The Hispanic Federation

	Total	18-29	30-49	50+	M18-29	W18-29	M30-49	W30-49	M50+	W50+
Very favorable	23	22	24	21	23	21	23	25	21	20
Somewhat favorable	25	23	26	23	23	24	27	25	23	23
Somewhat unfavorable	6	9	6	3	10	7	7	5	4	2
Very unfavorable	4	4	4	4	3	5	4	3	7	2
No opinion	17	19	16	19	19	18	16	16	21	18
Haven't heard enough to say	25	23	24	30	22	26	23	26	23	34
TOTAL FAVORABLE	47	46	50	44	47	44	50	51	44	44
TOTAL UNFAVORABLE	10	13	9	7	13	12	11	8	12	4





October 2 – 10, 2024 N=1900 (+/- 2.25%)

Q10d. Democratic Vice Presidential nominee Tim Walz

	Total	2ndGen	3rdGen	PR+FBorn	MX	PR	Cuban	CentAm	SouthAm	NonFL PRs	OthLat
Very favorable	25	25	24	26	26	27	25	19	21	29	24
Somewhat favorable	24	26	20	26	27	19	15	26	22	20	28
Somewhat unfavorable	11	12	11	9	11	10	14	19	13	11	7
Very unfavorable	20	19	24	16	17	23	29	13	28	20	18
No opinion	11	10	12	11	11	12	9	12	9	12	13
Haven't heard enough to say	9	8	8	12	9	9	9	11	7	9	11
TOTAL FAVORABLE	49	51	44	52	52	47	40	45	43	49	52
TOTAL UNFAVORABLE	31	31	35	25	27	33	42	32	41	31	25

Q10e. Republican Vice Presidential nominee JD Vance

	Total	2ndGen	3rdGen	PR+FBorn	MX	PR	Cuban	CentAm	SouthAm	NonFL PRs	OthLat
Very favorable	16	14	18	14	14	17	24	12	15	16	17
Somewhat favorable	17	19	17	16	18	16	19	18	17	17	16
Somewhat unfavorable	17	19	12	20	19	11	15	21	19	10	20
Very unfavorable	30	30	32	26	30	36	22	26	29	37	23
No opinion	11	10	12	11	10	13	10	12	12	13	14
Haven't heard enough to say	9	8	9	12	10	8	9	11	8	8	9
TOTAL FAVORABLE	33	33	35	30	32	33	43	30	32	32	34
TOTAL UNFAVORABLE	47	49	45	47	49	47	37	47	47	47	43

Q10f. The Hispanic Federation

	Total	2ndGen	3rdGen	PR+FBorn	MX	PR	Cuban	CentAm	SouthAm	NonFL PRs	OthLat
Very favorable	23	23	23	22	23	29	19	22	14	30	17
Somewhat favorable	25	27	23	25	26	22	25	21	26	23	25
Somewhat unfavorable	6	6	6	5	6	6	7	9	4	6	6
Very unfavorable	4	3	5	3	3	5	2	8	5	5	3
No opinion	17	17	20	14	17	17	19	14	23	16	17
Haven't heard enough to say	25	24	23	30	26	21	28	26	28	20	32
TOTAL FAVORABLE	47	50	45	47	49	51	45	43	40	53	42
TOTAL UNFAVORABLE	10	9	12	9	8	11	8	17	10	11	9





October 2 – 10, 2024 N=1900 (+/- 2.25%)

Q10g. Latino Victory Project

	Total	Men	Women	EnglishHH	BilingualHH	SpanishHH	<=HS	SomeColl	4yrDeg
Very favorable	19	20	19	11	21	22	20	19	20
Somewhat favorable	24	24	24	18	26	25	22	24	26
Somewhat unfavorable	6	6	5	5	8	4	5	5	7
Very unfavorable	4	5	3	5	4	4	4	4	5
No opinion	18	18	18	26	17	14	18	19	15
Haven't heard enough to say	29	27	31	35	24	30	31	29	27
TOTAL FAVORABLE	43	44	43	29	48	47	41	43	46
TOTAL UNFAVORABLE	10	11	8	10	12	8	10	8	12

Q10h. [FL] Florida Senator Marco Rubio

	Total	Men	Women	EnglishHH	BilingualHH	SpanishHH	<=HS	SomeColl	4yrDeg
Very favorable	25	28	22	13	27	25	17	26	31
Somewhat favorable	23	27	20	25	24	22	20	22	28
Somewhat unfavorable	11	10	12	10	11	12	13	8	13
Very unfavorable	17	15	20	25	10	20	16	19	17
No opinion	14	14	13	14	17	12	18	14	8
Haven't heard enough to say	10	6	14	12	11	9	16	10	3
TOTAL FAVORABLE	48	54	41	38	51	48	37	49	59
TOTAL UNFAVORABLE	29	25	32	35	21	32	30	28	29

Q10i. [NV] Nevada Senator Catherine Cortez Masto

	Total	Men	Women	EnglishHH	BilingualHH	SpanishHH	<=HS	SomeColl	4yrDeg
Very favorable	19	20	19	14	24	20	24	20	6
Somewhat favorable	26	27	24	12	32	32	23	25	34
Somewhat unfavorable	9	10	9	8	15	7	7	8	18
Very unfavorable	11	14	8	16	10	8	11	10	14
No opinion	17	17	17	23	11	17	23	18	2
Haven't heard enough to say	18	13	22	28	6	17	12	20	26
TOTAL FAVORABLE	45	47	43	25	57	51	47	45	40
TOTAL UNFAVORABLE	20	23	18	24	26	15	18	18	32





October 2 – 10, 2024 N=1900 (+/- 2.25%)

Q10g. Latino Victory Project

	Total	18-29	30-49	50+	M18-29	W18-29	M30-49	W30-49	M50+	W50+
Very favorable	19	22	20	16	22	21	18	21	21	14
Somewhat favorable	24	21	25	25	22	19	26	24	23	27
Somewhat unfavorable	6	8	5	3	7	11	7	4	3	3
Very unfavorable	4	4	5	4	5	3	5	4	6	2
No opinion	18	18	17	19	18	18	16	17	21	19
Haven't heard enough to say	29	27	29	32	26	28	28	30	27	36
TOTAL FAVORABLE	43	43	45	42	44	40	44	45	43	41
TOTAL UNFAVORABLE	10	13	10	7	12	13	11	8	9	5

Q10h. [FL] Florida Senator Marco Rubio

· -										
	Total	18-29	30-49	50+	M18-29	W18-29	M30-49	W30-49	M50+	W50+
Very favorable	25	25	21	30	30	14	26	16	28	31
Somewhat favorable	23	17	26	24	22	8	29	23	28	21
Somewhat unfavorable	11	15	13	6	19	9	9	16	2	9
Very unfavorable	17	15	16	22	11	22	16	15	18	25
No opinion	14	11	15	14	9	14	16	14	18	11
Haven't heard enough to say	10	17	10	4	9	33	4	16	5	4
TOTAL FAVORABLE	48	42	47	54	52	23	55	39	56	52
TOTAL UNFAVORABLE	29	30	28	29	30	31	25	31	20	34

Q10i. [NV] Nevada Senator Catherine Cortez Masto

	Total	18-29	30-49	50+	M18-29	W18-29	M30-49	W30-49	M50+	W50+
Very favorable	19	11	22	22	13	9	21	23	23	20
Somewhat favorable	26	34	22	27	23	46	29	13	29	26
Somewhat unfavorable	9	7	11	7	10	4	11	12	6	9
Very unfavorable	11	6	7	26	11	0	9	5	32	22
No opinion	17	24	18	7	25	23	15	20	10	5
Haven't heard enough to say	18	18	20	10	18	18	15	27	0	18
TOTAL FAVORABLE	45	45	44	49	36	55	50	36	53	46
TOTAL UNFAVORABLE	20	13	18	34	21	4	20	17	38	31





October 2 – 10, 2024 N=:

N=1900 (+/- 2.25%)

Q10g. Latino Victory Project

	Total	2ndGen	3rdGen	PR+FBorn	MX	PR	Cuban	CentAm	SouthAm	NonFL PRs	OthLat
Very favorable	19	20	20	19	20	26	14	12	11	27	19
Somewhat favorable	24	24	23	25	27	20	21	23	21	20	22
Somewhat unfavorable	6	5	6	6	5	6	7	9	8	5	4
Very unfavorable	4	5	5	3	3	6	2	7	4	6	5
No opinion	18	18	20	14	16	18	24	18	21	17	18
Haven't heard enough to say	29	28	26	34	29	25	32	32	35	25	32
TOTAL FAVORABLE	43	44	43	44	47	46	35	35	32	47	41
TOTAL UNFAVORABLE	10	10	11	8	8	11	9	15	12	11	9

Q10h. [FL] Florida Senator Marco Rubio

	Total	2ndGen	3rdGen	PR+FBorn	MX	PR	Cuban	CentAm	SouthAm	NonFL PRs	OthLat
Very favorable	25	21	17	29	20	26	35	21	21	0	8
Somewhat favorable	23	23	26	23	18	20	22	11	34	0	40
Somewhat unfavorable	11	15	18	7	16	13	15	4	0	0	17
Very unfavorable	17	16	23	17	23	26	9	14	17	0	11
No opinion	14	15	8	14	12	5	13	31	20	0	16
Haven't heard enough to say	10	10	7	11	12	11	6	19	8	0	9
TOTAL FAVORABLE	48	44	43	52	37	45	56	32	55	0	48
TOTAL UNFAVORABLE	29	31	42	23	39	39	25	18	17	0	28

Q10i. [NV] Nevada Senator Catherine Cortez Masto

	Total	2ndGen	3rdGen	PR+FBorn	MX	PR	Cuban	CentAm	SouthAm	NonFL PRs	OthLat
Very favorable	19	19	15	26	17	25	14	45	22	25	9
Somewhat favorable	26	33	20	25	28	12	35	7	33	12	18
Somewhat unfavorable	9	4	17	4	8	6	22	0	13	6	26
Very unfavorable	11	10	17	2	11	23	13	0	0	23	10
No opinion	17	19	16	15	16	14	6	32	21	14	29
Haven't heard enough to say	18	14	15	26	19	21	11	16	12	21	9
TOTAL FAVORABLE	45	52	36	51	46	37	49	52	54	37	27
TOTAL UNFAVORABLE	20	14	34	7	19	28	34	0	13	28	35





October 2 – 10, 2024 N=1900 (+/- 2.25%)

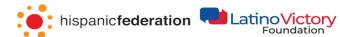
Q10j. [AZ] Arizona Congressman Ruben Gallego

	Total	Men	Women	EnglishHH	BilingualHH	SpanishHH	<=HS	SomeColl	4yrDeg
Very favorable	26	29	24	20	27	30	28	27	23
Somewhat favorable	33	29	36	28	35	35	30	29	40
Somewhat unfavorable	7	9	6	8	12	4	4	10	7
Very unfavorable	12	16	8	15	6	14	10	12	14
No opinion	10	6	14	10	11	10	10	13	9
Haven't heard enough to say	11	10	13	19	10	7	18	8	7
TOTAL FAVORABLE	59	59	60	48	61	65	58	57	63
TOTAL UNFAVORABLE	19	25	13	23	18	18	15	22	21

Q10k. [FL] Florida Senator Rick Scott

	Total	Men	Women	EnglishHH	BilingualHH	SpanishHH	<=HS	SomeColl	4yrDeg
Very favorable	20	21	18	19	19	21	14	19	28
Somewhat favorable	24	23	25	19	28	22	24	23	24
Somewhat unfavorable	15	17	13	15	16	14	15	13	17
Very unfavorable	22	20	23	23	14	26	17	25	23
No opinion	11	11	12	12	14	10	18	9	6
Haven't heard enough to say	9	8	9	13	9	8	12	12	1
TOTAL FAVORABLE	43	44	43	38	47	43	37	42	52
TOTAL UNFAVORABLE	37	37	36	38	30	40	32	37	41





October 2 – 10, 2024 N

N=1900 (+/- 2.25%)

Q10j. [AZ] Arizona Congressman Ruben Gallego

	Total	18-29	30-49	50+	M18-29	W18-29	M30-49	W30-49	M50+	W50+
Very favorable	26	31	27	20	38	16	21	32	29	16
Somewhat favorable	33	27	36	32	25	33	39	33	12	41
Somewhat unfavorable	7	10	4	10	11	9	4	4	19	6
Very unfavorable	12	6	12	20	5	8	19	4	39	12
No opinion	10	12	9	12	11	13	5	12	0	17
Haven't heard enough to say	11	14	13	6	11	21	12	14	0	8
TOTAL FAVORABLE	59	58	63	52	63	49	60	65	42	57
TOTAL UNFAVORABLE	19	16	16	30	15	17	23	9	58	18

Q10k. [FL] Florida Senator Rick Scott

	Total	18-29	30-49	50+	M18-29	W18-29	M30-49	W30-49	M50+	W50+
Very favorable	20	20	20	20	19	20	24	16	17	21
Somewhat favorable	24	28	20	25	34	17	15	26	25	26
Somewhat unfavorable	15	14	17	13	13	14	18	16	19	9
Very unfavorable	22	17	20	28	17	16	20	20	23	30
No opinion	11	11	13	9	7	19	15	10	8	11
Haven't heard enough to say	9	11	10	5	9	14	8	12	8	4
TOTAL FAVORABLE	43	48	40	45	53	37	39	42	42	47
TOTAL UNFAVORABLE	37	30	37	40	30	31	38	36	43	39





October 2 – 10, 2024 N=1900 (+/- 2.25%)

Q10j. [AZ] Arizona Congressman Ruben Gallego

	Total	2ndGen	3rdGen	PR+FBorn	MX	PR	Cuban	CentAm	SouthAm	NonFL PRs	OthLat
Very favorable	26	26	27	25	29	51	0	0	31	51	7
Somewhat favorable	33	40	27	39	33	18	81	36	20	18	32
Somewhat unfavorable	7	7	8	4	6	0	0	31	30	0	5
Very unfavorable	12	11	15	3	12	10	0	11	19	10	12
No opinion	10	7	11	15	9	21	0	0	0	21	31
Haven't heard enough to say	11	11	11	14	11	0	19	22	0	0	13
TOTAL FAVORABLE	59	65	54	64	61	69	81	36	51	69	39
TOTAL UNFAVORABLE	19	17	24	6	19	10	0	42	49	10	17

Q10k. [FL] Florida Senator Rick Scott

	Total	2ndGen	3rdGen	PR+FBorn	MX	PR	Cuban	CentAm	SouthAm	NonFL PRs	OthLat
Very favorable	20	19	14	22	21	20	25	25	15	0	4
Somewhat favorable	24	24	24	24	17	14	34	30	25	0	24
Somewhat unfavorable	15	18	16	12	12	18	15	0	16	0	21
Very unfavorable	22	23	33	17	25	32	10	18	20	0	27
No opinion	11	7	8	15	10	9	8	15	18	0	15
Haven't heard enough to say	9	9	6	9	15	6	8	12	6	0	8
TOTAL FAVORABLE	43	43	37	46	38	34	59	55	39	0	29
TOTAL UNFAVORABLE	37	41	49	30	37	50	25	18	37	0	48



October 2 – 10, 2024 N=1900 (+/- 2.25%)

Q11: Thinking about the 2024 Presidential election, do you plan to vote for Democrat Kamala Harris, Republican Donald Trump, Green Party Jill Stein, Independent Cornell West, or someone else?

	Total	Men	Women	EnglishHH	BilingualHH	SpanishHH	<=HS	SomeColl	4yrDeg
Democrat Kamala Harris	54	48	59	46	53	57	52	53	57
Republican Donald Trump	33	40	26	38	36	29	32	34	34
Green Party Jill Stein	1	1	1	1	1	1	0	2	0
Independent Cornell West	1	1	1	1	1	1	2	1	2
Will vote for someone else	2	1	2	3	1	1	2	2	1
Completely undecided	9	8	10	10	7	11	12	9	6

Presidential Combined 2-party vote

	Total	Men	Women	EnglishHH	BilingualHH	SpanishHH	<=HS	SomeColl	4yrDeg
Total Harris	59	52	66	51	57	64	58	59	61
Total Trump	37	44	30	42	40	32	37	37	36
Undecided/Other	4	4	4	7	3	4	5	5	3

Q13: [ARIZONA] Thinking about the election for U.S. Senate here in Arizona in November 2024, do you plan to vote for:

	Total	Men	Women	EnglishHH	BilingualHH	SpanishHH	<=HS	SomeColl	4yrDeg
Will definitely vote for Democrat Ruben Gallego	36	31	43	31	42	37	30	37	44
Will probably vote for Democrat Ruben Gallego	12	9	15	13	12	11	11	11	13
Undecided – leaning towards Democrat Ruben Gallego	9	9	9	3	8	14	13	4	9
Undecided – leaning towards Republican Kari Lake	5	7	3	6	5	4	8	3	3
Will probably vote for Republican Kari Lake	9	12	6	9	11	7	7	12	9
Will definitely vote for Republican Kari Lake	14	18	9	17	13	12	9	21	12
Completely undecided	15	14	15	20	9	15	22	12	10
TOTAL GALLEGO	57	49	67	47	62	61	54	53	66
TOTAL LAKE	28	37	18	32	29	24	24	35	24



October 2 – 10, 2024 N=1900 (+/- 2.25%)

Q11: Thinking about the 2024 Presidential election, do you plan to vote for Democrat Kamala Harris, Republican Donald Trump, Green Party Jill Stein, Independent Cornell West, or someone else?

	Total	18-29	30-49	50+	M18-29	W18-29	M30-49	W30-49	M50+	W50+
Democrat Kamala Harris	54	51	54	56	46	58	48	60	50	60
Republican Donald Trump	33	36	33	30	42	26	40	27	37	25
Green Party Jill Stein	1	2	0	0	2	2	1	0	0	0
Independent Cornell West	1	2	1	2	2	1	1	1	1	2
Will vote for someone else	2	2	1	2	1	2	1	1	2	2
Completely undecided	9	8	10	10	6	10	9	10	10	11

Presidential Combined 2-party vote

	Total	18-29	30-49	50+	M18-29	W18-29	M30-49	W30-49	M50+	W50+
Total Harris	59	56	60	61	49	65	54	66	54	66
Total Trump	37	40	36	33	47	31	43	30	40	29
Undecided/Other	4	4	4	6	3	5	4	4	7	5

Q13: [ARIZONA] Thinking about the election for U.S. Senate here in Arizona in November 2024, do you plan to vote for:

	Total	18-29	30-49	50+	M18-29	W18-29	M30-49	W30-49	M50+	W50+
Will definitely vote for Democrat Ruben Gallego	36	30	41	35	29	32	32	51	29	38
Will probably vote for Democrat Ruben Gallego	12	12	10	15	10	16	7	13	12	16
Undecided – leaning towards Democrat Ruben Gallego	9	8	10	7	10	4	9	12	6	8
Undecided – leaning towards Republican Kari Lake	5	10	3	2	10	9	4	3	7	0
Will probably vote for Republican Kari Lake	9	16	7	4	14	22	12	3	7	3
Will definitely vote for Republican Kari Lake	14	7	14	22	6	8	22	4	39	15
Completely undecided	15	17	14	14	19	9	14	14	0	20
TOTAL GALLEGO	57	50	62	58	50	52	48	76	48	62
TOTAL LAKE	28	33	24	28	31	39	38	10	52	18



October 2 – 10, 2024 N=1900 (+/- 2.25%)

Q11: Thinking about the 2024 Presidential election, do you plan to vote for Democrat Kamala Harris, Republican Donald Trump, Green Party Jill Stein, Independent Cornell West, or someone else?

	Total	2ndGen	3rdGen	PR+FBorn	MX	PR	Cuban	CentAm	SouthAm	NonFL PRs	OthLat
Democrat Kamala Harris	54	56	50	56	56	55	38	45	49	57	59
Republican Donald Trump	33	33	39	25	29	35	54	33	37	33	29
Green Party Jill Stein	1	1	1	1	1	0	1	2	3	0	1
Independent Cornell West	1	1	1	2	2	1	1	4	1	1	0
Will vote for someone else	2	1	2	1	2	1	0	2	1	1	1
Completely undecided	9	8	7	15	10	7	5	15	9	7	10

Presidential Combined 2-party vote

	Total	2ndGen	3rdGen	PR+FBorn	MX	PR	Cuban	CentAm	SouthAm	NonFL PRs	OthLat
Total Harris	59	60	53	66	62	59	40	56	53	62	66
Total Trump	37	36	43	29	33	37	58	36	41	35	33
Undecided/Other	4	4	4	5	5	4	2	8	6	3	2

Q13: [ARIZONA] Thinking about the election for U.S. Senate here in Arizona in November 2024, do you plan to vote for:

	Total	2ndGen	3rdGen	PR+FBorn	MX	PR	Cuban	CentAm	SouthAm	NonFL PRs	OthLat
Will definitely vote for Democrat Ruben Gallego	36	35	34	49	39	51	62	10	16	51	19
Will probably vote for Democrat Ruben Gallego	12	13	10	14	12	9	0	0	0	9	18
Undecided – leaning towards Democrat Ruben Gallego	9	11	7	13	9	0	0	23	16	0	9
Undecided – leaning towards Republican Kari Lake	5	5	6	0	5	0	0	24	0	0	0
Will probably vote for Republican Kari Lake	9	7	12	0	9	10	0	11	20	10	5
Will definitely vote for Republican Kari Lake	14	16	15	4	14	10	20	20	0	10	18
Completely undecided	15	12	15	21	12	21	19	11	49	21	31
TOTAL GALLEGO	57	60	51	76	60	60	62	33	31	60	46
TOTAL LAKE	28	28	33	4	28	19	20	55	20	19	23



October 2 – 10, 2024 N=1900 (+/- 2.25%)

Q14: [NEVADA] Thinking about the election for U.S. Senate here in Nevada in November 2024, do you plan to vote for:

	Total	Men	Women	EnglishHH	BilingualHH	SpanishHH	<=HS	SomeColl	4yrDeg
Will definitely vote for Democrat Jacky Rosen	33	26	41	40	39	25	28	37	36
Will probably vote for Democrat Jacky Rosen	17	20	14	13	22	17	15	22	12
Undecided – leaning towards Democrat Jacky Rosen	9	6	12	6	6	13	11	7	9
Undecided – leaning towards Republican Sam Brown	4	3	6	4	4	5	6	3	3
Will probably vote for Republican Sam Brown	10	11	10	11	8	11	13	6	12
Will definitely vote for Republican Sam Brown	14	16	12	13	13	15	9	14	26
Completely undecided	12	19	6	13	9	14	19	11	2
TOTAL ROSEN	59	52	67	59	67	55	53	66	56
TOTAL BROWN	28	30	28	28	25	31	28	23	42

Q15: [FLORIDA] Thinking about the election for U.S. Senate here in Florida in November 2024, do you plan to vote for:

`				, ,	•				
	Total	Men	Women	EnglishHH	BilingualHH	SpanishHH	<=HS	SomeColl	4yrDeg
Will definitely vote for Democrat Debbie Mucarsel-Powell	21	20	22	19	15	24	21	17	26
Will probably vote for Democrat Debbie Mucarsel-Powell	9	13	5	5	7	10	8	6	12
Undecided – leaning towards Democrat Debbie Mucarsel-Powell	8	5	10	8	9	7	7	9	7
Undecided – leaning towards Republican Rick Scott	8	8	8	7	8	8	9	6	9
Will probably vote for Republican Rick Scott	11	13	10	10	18	8	6	10	18
Will definitely vote for Republican Rick Scott	25	26	23	23	21	27	17	33	22
Completely undecided	19	16	22	27	22	16	31	19	5
TOTAL MURCASEL-POWELL	37	37	37	32	31	41	36	32	45
TOTAL SCOTT	44	47	41	41	47	43	33	50	50

Q16: [MICHIGAN] Thinking about the election for U.S. Senate here in Michigan in November 2024, do you plan to vote for:

· · · · · · · · · · · · · · · · · · ·			•	-	•				
	Total	Men	Women	EnglishHH	BilingualHH	SpanishHH	<=HS	SomeColl	4yrDeg
Will definitely vote for Democrat Elissa Slotkin	28	32	24	23	33	27	24	27	35
Will probably vote for Democrat Elissa Slotkin	16	18	14	9	17	20	17	14	16
Undecided – leaning towards Democrat Elissa Slotkin	9	7	11	8	9	10	10	13	4
Undecided – leaning towards Republican Mike Rogers	6	2	9	5	8	4	3	10	4
Will probably vote for Republican Mike Rogers	8	7	9	7	11	5	8	10	4
Will definitely vote for Republican Mike Rogers	13	13	14	15	14	11	7	11	27
Completely undecided	20	22	19	32	6	22	31	15	10
TOTAL SLOTKIN	53	56	49	41	60	57	51	54	55
TOTAL ROGERS	27	22	32	27	34	21	18	31	35



October 2 – 10, 2024 N=1900 (+/- 2.25%)

Q14: [NEVADA] Thinking about the election for U.S. Senate here in Nevada in November 2024, do you plan to vote for:

	Total	18-29	30-49	50+	M18-29	W18-29	M30-49	W30-49	M50+	W50+
Will definitely vote for Democrat Jacky Rosen	33	33	32	36	31	36	23	43	28	41
Will probably vote for Democrat Jacky Rosen	17	28	16	6	30	27	18	13	9	4
Undecided – leaning towards Democrat Jacky Rosen	9	10	9	9	7	13	5	14	9	8
Undecided – leaning towards Republican Sam Brown	4	4	5	3	0	9	5	5	0	4
Will probably vote for Republican Sam Brown	10	10	11	8	11	10	12	10	6	10
Will definitely vote for Republican Sam Brown	14	4	10	35	8	0	13	7	38	33
Completely undecided	12	10	17	4	14	5	24	9	10	0
TOTAL ROSEN	59	72	57	51	67	76	46	69	47	54
TOTAL BROWN	28	19	26	45	18	19	31	22	43	46

Q15: [FLORIDA] Thinking about the election for U.S. Senate here in Florida in November 2024, do you plan to vote for:

· · ·										
	Total	18-29	30-49	50+	M18-29	W18-29	M30-49	W30-49	M50+	W50+
Will definitely vote for Democrat Debbie Mucarsel-Powell	21	12	17	32	14	8	19	16	28	35
Will probably vote for Democrat Debbie Mucarsel-Powell	9	9	11	5	12	4	17	5	5	5
Undecided – leaning towards Democrat Debbie Mucarsel-Powell	8	14	8	3	7	25	5	11	2	4
Undecided – leaning towards Republican Rick Scott	8	14	8	3	14	13	3	14	8	0
Will probably vote for Republican Rick Scott	11	9	15	7	2	21	22	8	6	8
Will definitely vote for Republican Rick Scott	25	23	22	30	32	5	20	24	32	29
Completely undecided	19	20	18	19	18	24	14	23	18	20
TOTAL MURCASEL-POWELL	37	35	36	40	33	38	41	32	36	43
TOTAL SCOTT	44	45	46	40	49	39	45	46	46	37

Q16: [MICHIGAN] Thinking about the election for U.S. Senate here in Michigan in November 2024, do you plan to vote for:

Total	18-29	30-49	50+	M18-29	W18-29	M30-49	W30-49	M50+	W50+
28	21	23	46	21	22	24	22	62	31
16	17	17	12	18	16	20	14	14	10
9	11	8	10	9	13	7	9	4	14
6	5	7	4	3	6	0	13	5	4
8	14	4	6	17	10	0	9	5	7
13	15	16	7	13	17	16	16	5	8
20	17	25	15	18	16	33	17	4	25
53	49	48	67	48	50	51	45	80	56
27	34	27	17	34	34	16	38	15	19
	28 16 9 6 8 13 20 53	28 21 16 17 9 11 6 5 8 14 13 15 20 17 53 49	28 21 23 16 17 17 9 11 8 6 5 7 8 14 4 13 15 16 20 17 25 53 49 48	28 21 23 46 16 17 17 12 9 11 8 10 6 5 7 4 8 14 4 6 13 15 16 7 20 17 25 15 53 49 48 67	28 21 23 46 21 16 17 17 12 18 9 11 8 10 9 6 5 7 4 3 8 14 4 6 17 13 15 16 7 13 20 17 25 15 18 53 49 48 67 48	28 21 23 46 21 22 16 17 17 12 18 16 9 11 8 10 9 13 6 5 7 4 3 6 8 14 4 6 17 10 13 15 16 7 13 17 20 17 25 15 18 16 53 49 48 67 48 50	28 21 23 46 21 22 24 16 17 17 12 18 16 20 9 11 8 10 9 13 7 6 5 7 4 3 6 0 8 14 4 6 17 10 0 13 15 16 7 13 17 16 20 17 25 15 18 16 33 53 49 48 67 48 50 51	28 21 23 46 21 22 24 22 16 17 17 12 18 16 20 14 9 11 8 10 9 13 7 9 6 5 7 4 3 6 0 13 8 14 4 6 17 10 0 9 13 15 16 7 13 17 16 16 20 17 25 15 18 16 33 17 53 49 48 67 48 50 51 45	28 21 23 46 21 22 24 22 62 16 17 17 12 18 16 20 14 14 9 11 8 10 9 13 7 9 4 6 5 7 4 3 6 0 13 5 8 14 4 6 17 10 0 9 5 13 15 16 7 13 17 16 16 5 20 17 25 15 18 16 33 17 4 53 49 48 67 48 50 51 45 80



October 2 – 10, 2024 N=1900 (+/- 2.25%)

Q14: [NEVADA] Thinking about the election for U.S. Senate here in Nevada in November 2024, do you plan to vote for:

	Total	2ndGen	3rdGen	PR+FBorn	MX	PR	Cuban	CentAm	SouthAm	NonFL PRs	OthLat
Will definitely vote for Democrat Jacky Rosen	33	37	29	35	36	30	30	31	22	30	20
Will probably vote for Democrat Jacky Rosen	17	20	19	11	14	25	28	21	0	25	36
Undecided – leaning towards Democrat Jacky Rosen	9	12	5	11	12	0	0	0	11	0	13
Undecided – leaning towards Republican Sam Brown	4	2	5	7	6	0	0	0	0	0	0
Will probably vote for Republican Sam Brown	10	4	15	11	8	8	29	8	13	8	13
Will definitely vote for Republican Sam Brown	14	13	19	7	13	31	13	0	24	31	10
Completely undecided	12	13	8	18	11	6	0	40	30	6	9
TOTAL ROSEN	59	68	53	57	61	55	58	53	33	55	68
TOTAL BROWN	28	19	39	25	28	39	42	8	37	39	22

Q15: [FLORIDA] Thinking about the election for U.S. Senate here in Florida in November 2024, do you plan to vote for:

	Total	2ndGen	3rdGen	PR+FBorn	MX	PR	Cuban	CentAm	SouthAm	NonFL PRs	OthLat
Will definitely vote for Democrat Debbie Mucarsel-Powell	21	15	28	22	26	20	19	21	15	0	31
Will probably vote for Democrat Debbie Mucarsel-Powell	9	10	10	7	18	3	7	11	9	0	11
Undecided – leaning towards Democrat Debbie Mucarsel-Powell	8	8	6	8	3	13	2	16	9	0	4
Undecided – leaning towards Republican Rick Scott	8	12	7	6	15	5	6	16	10	0	0
Will probably vote for Republican Rick Scott	11	14	16	8	13	9	15	4	11	0	13
Will definitely vote for Republican Rick Scott	25	27	17	26	14	27	42	8	18	0	9
Completely undecided	19	15	15	23	11	22	8	24	28	0	33
TOTAL MURCASEL-POWELL	37	32	44	38	47	36	28	48	33	0	45
TOTAL SCOTT	44	53	41	39	42	42	63	28	39	0	22

Q16: [MICHIGAN] Thinking about the election for U.S. Senate here in Michigan in November 2024, do you plan to vote for:

	Total	2ndGen	3rdGen	PR+FBorn	MX	PR	Cuban	CentAm	SouthAm	NonFL PRs	OthLat
Will definitely vote for Democrat Elissa Slotkin	28	32	25	27	23	29	49	25	38	29	46
Will probably vote for Democrat Elissa Slotkin	16	23	13	11	20	8	0	18	9	8	16
Undecided – leaning towards Democrat Elissa Slotkin	9	9	10	8	10	9	0	9	16	9	8
Undecided – leaning towards Republican Mike Rogers	6	8	4	5	3	14	10	10	0	14	0
Will probably vote for Republican Mike Rogers	8	8	6	11	8	9	0	10	9	9	7
Will definitely vote for Republican Mike Rogers	13	6	19	12	14	15	10	9	18	15	0
Completely undecided	20	14	23	26	22	16	31	18	9	16	22
TOTAL SLOTKIN	53	64	48	47	52	45	49	52	63	45	70
TOTAL ROGERS	27	22	29	28	26	39	20	30	28	39	7





October 2 – 10, 2024 N=1900 (+/- 2.25%)

Q17: [PENNSYLVANIA] Thinking about the election for U.S. Senate here in Pennsylvania in November 2024, do you plan to vote for:

	Total	Men	Women	EnglishHH	BilingualHH	SpanishHH	<=HS	SomeColl	4yrDeg
Will definitely vote for Democrat Bob Casey Jr	30	24	36	27	35	28	22	32	41
Will probably vote for Democrat Bob Casey Jr	15	13	16	8	17	16	15	15	15
Undecided – leaning towards Democrat Bob Casey Jr	7	6	8	8	7	7	11	5	4
Undecided – leaning towards Republican David McCormick	4	6	4	0	9	3	5	4	4
Will probably vote for Republican David McCormick	9	16	2	9	10	7	9	11	5
Will definitely vote for Republican David McCormick	13	15	11	19	10	12	13	9	16
Completely undecided	22	20	24	29	12	27	25	23	16
TOTAL CASEY	52	44	60	43	59	51	48	52	59
TOTAL McCORMICK	26	36	16	28	29	22	27	25	25

Q18: [WISCONSIN] Thinking about the election for U.S. Senate here in Wisconsin in November 2024, do you plan to vote for:

	Total	Men	Women	EnglishHH	BilingualHH	SpanishHH	<=HS	SomeColl	4yrDeg
Will definitely vote for Democrat Tammy Baldwin	32	23	41	27	24	42	29	33	37
Will probably vote for Democrat Tammy Baldwin	16	18	13	15	19	13	13	19	13
Undecided – leaning towards Democrat Tammy Baldwin	9	12	6	8	11	8	9	10	7
Undecided – leaning towards Republican Eric Hovde	8	7	10	14	3	10	11	6	7
Will probably vote for Republican Eric Hovde	10	15	5	9	15	7	6	10	15
Will definitely vote for Republican Eric Hovde	10	15	5	13	9	8	10	8	12
Completely undecided	15	10	20	15	19	11	21	13	8
TOTAL BALDWIN	57	53	61	50	54	64	51	63	58
TOTAL HOVDE	28	37	19	35	27	25	27	25	34

Q19: How about in the election for U.S. House of Representatives, here in your local Congressional district in [STATE], do you plan to vote for:

	ep. esemeative	,	your room o	og. coo.oa. a		, ao you pian c			
	Total	Men	Women	EnglishHH	BilingualHH	SpanishHH	<=HS	SomeColl	4yrDeg
The Democratic candidate	53	48	57	45	53	56	50	52	58
The Republican candidate	31	37	25	33	35	27	27	33	34
Someone else	2	1	2	3	3	1	2	2	1
Undecided	15	13	16	19	9	16	21	14	8





October 2 – 10, 2024 N=1900 (+/- 2.25%)

Q17: [PENNSYLVANIA] Thinking about the election for U.S. Senate here in Pennsylvania in November 2024, do you plan to vote for:

	Total	18-29	30-49	50+	M18-29	W18-29	M30-49	W30-49	M50+	W50+
	TOLAT	10-29	30-49	5U+	IVI 10-29	VV 10-29	10150-49	W 50-49	IVIOUT	WOUT
Will definitely vote for Democrat Bob Casey Jr	30	19	34	33	16	24	29	40	23	38
Will probably vote for Democrat Bob Casey Jr	15	18	12	18	17	17	10	14	17	18
Undecided – leaning towards Democrat Bob Casey Jr	7	6	8	6	2	10	10	6	0	9
Undecided – leaning towards Republican	4	F	4	4	0	0	4	4	4	4
David McCormick	4	5	4	4	9	0	4	4	4	4
Will probably vote for Republican David McCormick	9	13	10	2	24	0	15	3	4	2
Will definitely vote for Republican David McCormick	13	9	14	13	9	10	15	13	25	8
Completely undecided	22	30	17	23	24	39	15	19	27	22
TOTAL CASEY	52	43	54	57	35	51	49	60	39	64
TOTAL McCORMICK	26	27	28	19	41	10	35	21	33	14

Q18: [WISCONSIN] Thinking about the election for U.S. Senate here in Wisconsin in November 2024, do you plan to vote for:

· · ·					-	•				
	Total	18-29	30-49	50+	M18-29	W18-29	M30-49	W30-49	M50+	W50+
Will definitely vote for Democrat Tammy Baldwin	32	17	35	42	11	24	17	51	49	34
Will probably vote for Democrat Tammy Baldwin	16	18	18	8	19	17	25	12	4	12
Undecided – leaning towards Democrat Tammy Baldwin	9	14	9	5	11	17	17	2	4	7
Undecided – leaning towards Republican Eric Hovde	8	13	5	11	13	13	2	7	10	12
Will probably vote for Republican Eric Hovde	10	9	12	7	12	5	23	4	5	8
Will definitely vote for Republican Eric Hovde	10	10	7	15	18	0	8	6	24	6
Completely undecided	15	19	14	12	16	23	9	19	4	20
TOTAL BALDWIN	57	49	62	55	41	59	58	65	57	53
TOTAL HOVDE	28	33	24	33	44	18	33	16	39	27

Q19: How about in the election for U.S. House of Representatives, here in your local Congressional district in [STATE], do you plan to vote for:

225 Total about in the distribution for respectively indicate to 18 costs of in [5 Total about in [5 T												
	Total	18-29	30-49	50+	M18-29	W18-29	M30-49	W30-49	M50+	W50+		
The Democratic candidate	53	52	53	53	47	59	48	58	50	56		
The Republican candidate	31	33	31	29	39	25	37	25	36	24		
Someone else	2	1	2	2	1	2	1	3	3	1		
Undecided	15	14	15	16	14	14	14	15	11	19		





October 2 – 10, 2024 N=1900 (+/- 2.25%)

Q17: [PENNSYLVANIA] Thinking about the election for U.S. Senate here in Pennsylvania in November 2024, do you plan to vote for:

`			•			•					
	Total	2ndGen	3rdGen	PR+FBorn	MX	PR	Cuban	CentAm	SouthAm	NonFL PRs	OthLat
Will definitely vote for Democrat Bob Casey Jr	30	27	34	30	41	28	36	0	27	28	31
Will probably vote for Democrat Bob Casey Jr	15	21	6	16	6	14	17	38	23	14	20
Undecided – leaning towards Democrat Bob Casey Jr	7	4	6	12	8	8	18	11	4	8	0
Undecided – leaning towards Republican	4	5	5	2	7	3	0	18	0	2	7
David McCormick	4	5	5	3	,	3	U	10	U	3	,
Will probably vote for Republican David McCormick	9	12	11	3	9	8	0	0	11	8	14
Will definitely vote for Republican David McCormick	13	14	13	11	8	14	15	0	27	14	10
Completely undecided	22	16	25	25	21	25	15	32	8	25	18
TOTAL CASEY	52	52	46	58	55	51	70	49	54	51	51
TOTAL McCORMICK	26	32	30	17	24	24	15	18	38	24	31

Q18: [WISCONSIN] Thinking about the election for U.S. Senate here in Wisconsin in November 2024, do you plan to vote for:

`					•	, .					
	Total	2ndGen	3rdGen	PR+FBorn	MX	PR	Cuban	CentAm	SouthAm	NonFL PRs	OthLat
Will definitely vote for Democrat Tammy Baldwin	32	32	33	30	34	37	0	16	46	37	8
Will probably vote for Democrat Tammy Baldwin	16	11	20	15	18	12	32	0	10	12	0
Undecided – leaning towards Democrat Tammy Baldwin	9	11	8	5	7	9	28	0	10	9	30
Undecided – leaning towards Republican Eric Hovde	8	5	12	6	10	7	0	23	0	7	0
Will probably vote for Republican Eric Hovde	10	14	8	6	7	16	19	43	11	16	21
Will definitely vote for Republican Eric Hovde	10	10	8	13	10	8	0	0	13	8	12
Completely undecided	15	16	10	23	15	11	20	18	11	11	29
TOTAL BALDWIN	57	55	62	51	59	58	61	16	65	58	38
TOTAL HOVDE	28	29	28	26	27	31	19	66	24	31	33

Q19: How about in the election for U.S. House of Representatives, here in your local Congressional district in [STATE], do you plan to vote for:

	•	-	•	•		_					
	Total	2ndGen	3rdGen	PR+FBorn	MX	PR	Cuban	CentAm	SouthAm	NonFL PRs	OthLat
The Democratic candidate	53	56	49	54	55	55	41	47	44	58	52
The Republican candidate	31	31	36	25	27	32	52	28	39	30	27
Someone else	2	2	2	2	2	2	1	3	2	1	1
Undecided	15	12	13	20	16	11	6	21	16	11	20



October 2 – 10, 2024 N=1900 (+/- 2.25%)

Q20: Do you agree or disagree with the following statement: No matter what my personal beliefs about abortion are, I think it is wrong to make abortion illegal and take that choice away from everyone else.

	Total	Men	Women	EnglishHH	BilingualHH	SpanishHH	<=HS	SomeColl	4yrDeg
Strongly agree	47	41	54	53	47	45	44	49	50
Somewhat agree	26	28	24	21	28	27	29	25	24
Somewhat disagree	14	17	10	12	13	15	15	13	13
Strongly disagree	13	14	11	14	12	13	12	13	14
TOTAL AGREE	74	69	78	75	75	72	73	74	74
TOTAL DISAGREE	26	31	22	25	25	28	27	26	26

Q21: When you think about the next few years and your family's income, savings, and jobs, how would you describe yourself?

	Total	Men	Women	EnglishHH	BilingualHH	SpanishHH	<=HS	SomeColl	4yrDeg
Optimistic that things are getting better	59	61	57	45	60	64	58	57	62
Pessimistic that things will get worse	27	29	26	35	29	23	26	27	28
Don't know	14	11	17	20	11	13	16	15	10

Q22: For each of the following characteristics or traits, please indicate if you think it describes Kamala Harris or Donald Trump more.

Q22a. Can bring people together and unify our country

	Total	Men	Women	EnglishHH	BilingualHH	SpanishHH	<=HS	SomeColl	4yrDeg
Describes Kamala Harris more	56	50	62	50	54	61	55	57	58
Describes Donald Trump more	29	37	22	34	32	26	29	29	30
Neither of them / don't know	14	13	16	16	14	14	16	14	12

Q22b. Will protect democracy and uphold the Constitution

	Total	Men	Women	EnglishHH	BilingualHH	SpanishHH	<=HS	SomeColl	4yrDeg
Describes Kamala Harris more	59	53	64	49	58	64	59	57	61
Describes Donald Trump more	30	37	23	35	31	26	27	31	30
Neither of them / don't know	12	10	13	16	11	10	14	12	9

Q22c. Will be respected in international affairs by other world leaders

	Total	Men	Women	EnglishHH	BilingualHH	SpanishHH	<=HS	SomeColl	4yrDeg
Describes Kamala Harris more	51	46	57	43	51	55	50	49	56
Describes Donald Trump more	36	43	28	41	39	31	34	37	36
Neither of them / don't know	13	11	15	16	10	14	16	14	8



October 2 – 10, 2024 N=1900 (+/- 2.25%)

Q20: Do you agree or disagree with the following statement: No matter what my personal beliefs about abortion are, I think it is wrong to make abortion illegal and take that choice away from everyone else.

	Total	18-29	30-49	50+	M18-29	W18-29	M30-49	W30-49	M50+	W50+
Strongly agree	47	49	47	46	42	60	42	53	36	52
Somewhat agree	26	25	26	27	28	20	28	25	30	26
Somewhat disagree	14	15	12	14	17	12	16	9	19	12
Strongly disagree	13	11	14	13	13	8	15	13	15	11
TOTAL AGREE	74	74	73	73	70	80	70	78	66	78
TOTAL DISAGREE	26	26	27	27	30	20	30	22	34	22

Q21: When you think about the next few years and your family's income, savings, and jobs, how would you describe yourself?

	Total	18-29	30-49	50+	M18-29	W18-29	M30-49	W30-49	M50+	W50+
Optimistic that things are getting better	59	56	61	57	58	55	63	59	59	56
Pessimistic that things will get worse	27	32	26	25	32	31	27	25	27	23
Don't know	14	12	13	18	10	14	10	16	14	21

Q22: For each of the following characteristics or traits, please indicate if you think it describes Kamala Harris or Donald Trump more.

Q22a. Can bring people together and unify our country

	Total	18-29	30-49	50+	M18-29	W18-29	M30-49	W30-49	M50+	W50+
Describes Kamala Harris more	56	53	58	56	47	63	52	64	52	59
Describes Donald Trump more	29	33	29	27	40	24	35	22	35	21
Neither of them / don't know	14	13	13	17	13	14	13	14	12	20

Q22b. Will protect democracy and uphold the Constitution

, , ,	Total	18-29	30-49	50+	M18-29	W18-29	M30-49	W30-49	M50+	W50+
Describes Kamala Harris more	59	55	59	62	49	63	55	64	54	67
Describes Donald Trump more	30	32	29	27	38	23	36	23	37	21
Neither of them / don't know	12	14	11	11	13	14	10	13	8	12

Q22c. Will be respected in international affairs by other world leaders

	Total	18-29	30-49	50+	M18-29	W18-29	M30-49	W30-49	M50+	W50+
Describes Kamala Harris more	51	50	51	53	45	59	45	56	49	56
Describes Donald Trump more	36	37	36	33	45	26	43	29	43	27
Neither of them / don't know	13	13	13	13	10	15	12	14	8	17



October 2 – 10, 2024 N=1900 (+/- 2.25%)

Q20: Do you agree or disagree with the following statement: No matter what my personal beliefs about abortion are, I think it is wrong to make abortion illegal and take that choice away from everyone else.

	Total	2ndGen	3rdGen	PR+FBorn	MX	PR	Cuban	CentAm	SouthAm	NonFL PRs	OthLat
Strongly agree	47	50	52	39	47	50	46	39	47	51	51
Somewhat agree	26	25	23	31	27	25	22	31	24	25	24
Somewhat disagree	14	14	12	15	14	12	19	17	12	12	12
Strongly disagree	13	11	13	15	12	13	14	13	17	12	12
TOTAL AGREE	74	75	75	70	74	75	68	69	71	76	76
TOTAL DISAGREE	26	25	25	30	26	25	32	31	29	24	24

Q21: When you think about the next few years and your family's income, savings, and jobs, how would you describe yourself?

	Total	2ndGen	3rdGen	PR+FBorn	MX	PR	Cuban	CentAm	SouthAm	NonFL PRs	OthLat
Optimistic that things are getting better	59	60	54	62	60	58	54	51	55	60	62
Pessimistic that things will get worse	27	26	33	22	26	27	31	32	29	26	29
Don't know	14	14	13	16	14	15	14	17	17	14	9

Q22: For each of the following characteristics or traits, please indicate if you think it describes Kamala Harris or Donald Trump more.

Q22a. Can bring people together and unify our country

	Total	2ndGen	3rdGen	PR+FBorn	MX	PR	Cuban	CentAm	SouthAm	NonFL PRs	OthLat
Describes Kamala Harris more	56	58	51	60	59	56	43	56	52	59	59
Describes Donald Trump more	29	28	36	23	26	32	43	28	31	31	29
Neither of them / don't know	14	13	13	17	15	12	14	16	17	10	12

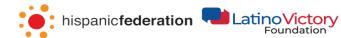
Q22b. Will protect democracy and uphold the Constitution

	Total	2ndGen	3rdGen	PR+FBorn	MX	PR	Cuban	CentAm	SouthAm	NonFL PRs	OthLat
Describes Kamala Harris more	59	60	53	65	62	60	43	58	52	62	61
Describes Donald Trump more	30	29	35	23	25	30	51	25	36	29	29
Neither of them / don't know	12	11	12	13	13	10	7	16	12	9	10

Q22c. Will be respected in international affairs by other world leaders

	Total	2ndGen	3rdGen	PR+FBorn	MX	PR	Cuban	CentAm	SouthAm	NonFL PRs	OthLat
Describes Kamala Harris more	51	51	48	55	54	52	34	55	45	55	54
Describes Donald Trump more	36	36	40	29	32	37	58	32	41	34	32
Neither of them / don't know	13	12	12	15	14	12	7	13	15	12	14





October 2 – 10, 2024 N=1900 (+/- 2.25%)

Q22d. Will treat Latino and immigrant communities with respect

	Total	Men	Women	EnglishHH	BilingualHH	SpanishHH	<=HS	SomeColl	4yrDeg
Describes Kamala Harris more	63	58	68	55	60	69	64	61	64
Describes Donald Trump more	23	29	18	27	27	20	22	24	25
Neither of them / don't know	13	13	14	18	13	11	14	15	11

Q22e. Has the right demeanor and temperament to be President

	Total	Men	Women	EnglishHH	BilingualHH	SpanishHH	<=HS	SomeColl	4yrDeg
Describes Kamala Harris more	56	50	62	49	56	60	56	54	59
Describes Donald Trump more	32	39	25	36	34	28	29	33	34
Neither of them / don't know	12	10	13	15	10	11	14	13	7

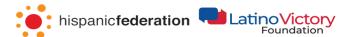
Q22f. Will create opportunities for people like me

	Total	Men	Women	EnglishHH	BilingualHH	SpanishHH	<=HS	SomeColl	4yrDeg
Describes Kamala Harris more	58	54	63	49	58	63	57	58	60
Describes Donald Trump more	30	36	24	35	33	26	28	32	31
Neither of them / don't know	11	10	13	16	9	11	14	10	9

Q23: When it comes to cost of living, which statement do you agree with more?

	Total	Men	Women	EnglishHH	BilingualHH	SpanishHH	<=HS	SomeColl	4yrDeg
The cost of living in this country is going up because corporations are raising prices and making record profits	56	55	57	54	55	58	59	55	55
The cost of living in this country is going up because Joe Biden and Congress have not taken enough actions to	44	45	43	46	45	42	41	45	45
lower our costs									





October 2 – 10, 2024 N=1900 (+/- 2.25%)

Q22d. Will treat Latino and immigrant communities with respect

	Total	18-29	30-49	50+	M18-29	W18-29	M30-49	W30-49	M50+	W50+
Describes Kamala Harris more	63	61	64	64	57	66	59	69	56	69
Describes Donald Trump more	23	26	23	22	31	21	28	17	29	17
Neither of them / don't know	13	13	14	14	12	13	13	14	15	13

Q22e. Has the right demeanor and temperament to be President

	Total	18-29	30-49	50+	M18-29	W18-29	M30-49	W30-49	M50+	W50+
Describes Kamala Harris more	56	56	54	60	51	64	48	60	55	64
Describes Donald Trump more	32	32	34	27	39	23	41	28	36	21
Neither of them / don't know	12	11	12	12	10	12	11	12	9	15

Q22f. Will create opportunities for people like me

	Total	18-29	30-49	50+	M18-29	W18-29	M30-49	W30-49	M50+	W50+
Describes Kamala Harris more	58	58	58	60	56	62	53	63	54	63
Describes Donald Trump more	30	31	31	28	34	26	38	25	36	23
Neither of them / don't know	11	11	11	12	10	12	10	13	9	14

Q23: When it comes to cost of living, which statement do you agree with more?

	Total	18-29	30-49	50+	M18-29	W18-29	M30-49	W30-49	M50+	W50+
The cost of living in this country is going up because	56	57	56	56	54	62	55	56	55	56
corporations are raising prices and making record profits	50	<i>J</i> ,	30	30	34	02	33	30	33	30
The cost of living in this country is going up because Joe										
Biden and Congress have not taken enough actions to	44	43	44	44	46	38	45	44	45	44
lower our costs										





October 2 – 10, 2024 N=1900 (+/- 2.25%)

Q22d. Will treat Latino and immigrant communities with respect

	Total	2ndGen	3rdGen	PR+FBorn	MX	PR	Cuban	CentAm	SouthAm	NonFL PRs	OthLat
Describes Kamala Harris more	63	64	57	70	67	61	47	62	59	64	64
Describes Donald Trump more	23	23	28	18	20	26	39	24	26	25	21
Neither of them / don't know	13	13	15	12	13	13	14	13	15	12	15

Q22e. Has the right demeanor and temperament to be President

	Total	2ndGen	3rdGen	PR+FBorn	MX	PR	Cuban	CentAm	SouthAm	NonFL PRs	OthLat
Describes Kamala Harris more	56	59	51	60	59	57	42	56	54	59	56
Describes Donald Trump more	32	30	37	27	29	32	53	29	33	32	29
Neither of them / don't know	12	11	12	13	12	11	6	16	13	9	15

Q22f. Will create opportunities for people like me

	Total	2ndGen	3rdGen	PR+FBorn	MX	PR	Cuban	CentAm	SouthAm	NonFL PRs	OthLat
Describes Kamala Harris more	58	59	53	63	60	59	47	57	55	61	63
Describes Donald Trump more	30	29	37	23	28	32	46	27	31	29	26
Neither of them / don't know	11	11	10	14	12	10	7	17	14	9	10

Q23: When it comes to cost of living, which statement do you agree with more?

	Total	2ndGen	3rdGen	PR+FBorn	MX	PR	Cuban	CentAm	SouthAm	NonFL PRs	OthLat
The cost of living in this country is going up because corporations are raising prices and making record profits	56	55	54	60	57	57	45	58	58	57	55
The cost of living in this country is going up because Joe Biden and Congress have not taken enough actions to	44	45	46	40	43	43	55	42	42	43	45
lower our costs											



October 2 – 10, 2024 N=1900 (+/- 2.25%)

Q24: Here are policies that candidates running for office in 2024 might support. Would you be more likely or less likely to vote for a candidate if they support: Q24a. Passing a law to guarantee access to abortion for women who need it

	Total	Men	Women	EnglishHH	BilingualHH	SpanishHH	<=HS	SomeColl	4yrDeg
Much more likely to vote for this candidate	51	46	56	51	48	54	48	52	54
Somewhat more likely to vote for this candidate	27	30	25	23	32	27	31	26	25
Somewhat LESS likely to vote for this candidate	11	14	9	13	11	11	12	12	10
Much less likely to vote for this candidate	10	10	10	14	10	9	9	10	11
TOTAL MORE LIKE VOTE FOR CANDIDATE	78	76	81	74	79	80	79	78	78
TOTAL LESS LIKELY TO VOTE FOR CANDIDATE	22	24	19	26	21	20	21	22	22

Q24b. Creating a path to citizenship for undocumented immigrants who are living in the U.S.

	Total	Men	Women	EnglishHH	BilingualHH	SpanishHH	<=HS	SomeColl	4yrDeg
Much more likely to vote for this candidate	46	42	50	32	42	56	47	45	48
Somewhat more likely to vote for this candidate	29	30	27	30	33	25	31	27	28
Somewhat LESS likely to vote for this candidate	13	15	11	19	14	10	12	15	11
Much less likely to vote for this candidate	12	13	11	19	11	9	10	13	13
TOTAL MORE LIKE VOTE FOR CANDIDATE	75	72	78	62	75	81	77	72	75
TOTAL LESS LIKELY TO VOTE FOR CANDIDATE	25	28	22	38	25	19	23	28	25

Q24c. Increasing funding and agents for border security

	Total	Men	Women	EnglishHH	BilingualHH	SpanishHH	<=HS	SomeColl	4yrDeg
Much more likely to vote for this candidate	42	44	40	43	38	45	40	39	49
Somewhat more likely to vote for this candidate	36	36	35	34	41	33	37	37	33
Somewhat LESS likely to vote for this candidate	15	13	16	14	14	16	15	16	13
Much less likely to vote for this candidate	7	6	8	9	6	7	8	8	5
TOTAL MORE LIKE VOTE FOR CANDIDATE	78	80	76	77	79	77	77	75	82
TOTAL LESS LIKELY TO VOTE FOR CANDIDATE	22	20	24	23	21	23	23	25	18

Q24d. Implementing a plan called Project 2025 to restructure the government to give the president new powers to rule without Congress, use the Federal Government to prosecute people who oppose the president, and implement unlimited executive orders without Congressional approval

		-							
	Total	Men	Women	EnglishHH	BilingualHH	SpanishHH	<=HS	SomeColl	4yrDeg
Much more likely to vote for this candidate	22	26	19	19	23	23	24	18	25
Somewhat more likely to vote for this candidate	21	21	21	20	22	20	23	20	19
Somewhat LESS likely to vote for this candidate	17	17	17	18	18	15	17	18	16
Much less likely to vote for this candidate	40	36	44	43	37	41	36	44	41
TOTAL MORE LIKE VOTE FOR CANDIDATE	43	47	39	39	45	43	47	38	43
TOTAL LESS LIKELY TO VOTE FOR CANDIDATE	57	53	61	61	55	57	53	62	57



October 2 – 10, 2024 N=1900 (+/- 2.25%)

Q24: Here are policies that candidates running for office in 2024 might support. Would you be more likely or less likely to vote for a candidate if they support: Q24a. Passing a law to guarantee access to abortion for women who need it

	Total	18-29	30-49	50+	M18-29	W18-29	M30-49	W30-49	M50+	W50+
Much more likely to vote for this candidate	51	52	52	48	44	64	48	56	43	52
Somewhat more likely to vote for this candidate	27	28	27	27	32	23	30	24	27	26
Somewhat LESS likely to vote for this candidate	11	13	11	11	17	8	12	9	13	10
Much less likely to vote for this candidate	10	7	10	14	7	6	9	11	17	12
TOTAL MORE LIKE VOTE FOR CANDIDATE	78	80	79	75	76	86	79	80	70	78
TOTAL LESS LIKELY TO VOTE FOR CANDIDATE	22	20	21	25	24	14	21	20	30	22

Q24b. Creating a path to citizenship for undocumented immigrants who are living in the U.S.

	Total	18-29	30-49	50+	M18-29	W18-29	M30-49	W30-49	M50+	W50+
Much more likely to vote for this candidate	46	45	46	49	41	50	42	50	46	51
Somewhat more likely to vote for this candidate	29	30	29	26	33	26	31	28	24	27
Somewhat LESS likely to vote for this candidate	13	15	12	12	16	14	15	10	13	11
Much less likely to vote for this candidate	12	10	13	13	10	9	13	12	17	11
TOTAL MORE LIKE VOTE FOR CANDIDATE	75	75	75	75	74	77	72	78	70	78
TOTAL LESS LIKELY TO VOTE FOR CANDIDATE	25	25	25	25	26	23	28	22	30	22

Q24c. Increasing funding and agents for border security

	Total	18-29	30-49	50+	M18-29	W18-29	M30-49	W30-49	M50+	W50+
Much more likely to vote for this candidate	42	37	41	50	40	32	43	39	52	49
Somewhat more likely to vote for this candidate	36	36	37	33	36	36	38	37	33	33
Somewhat LESS likely to vote for this candidate	15	20	14	11	17	23	13	15	8	13
Much less likely to vote for this candidate	7	8	8	6	7	9	6	10	7	5
TOTAL MORE LIKE VOTE FOR CANDIDATE	78	73	78	83	76	68	81	75	85	82
TOTAL LESS LIKELY TO VOTE FOR CANDIDATE	22	27	22	17	24	32	19	25	15	18

Q24d. Implementing a plan called Project 2025 to restructure the government to give the president new powers to rule without Congress, use the Federal Government to prosecute people who oppose the president, and implement unlimited executive orders without Congressional approval

		-					_			
	Total	18-29	30-49	50+	M18-29	W18-29	M30-49	W30-49	M50+	W50+
Much more likely to vote for this candidate	22	26	24	14	29	22	27	22	19	11
Somewhat more likely to vote for this candidate	21	24	21	17	24	24	21	21	15	18
Somewhat LESS likely to vote for this candidate	17	18	16	17	19	17	17	15	16	19
Much less likely to vote for this candidate	40	32	39	52	28	37	36	41	50	53
TOTAL MORE LIKE VOTE FOR CANDIDATE	43	50	45	31	53	46	47	43	34	29
TOTAL LESS LIKELY TO VOTE FOR CANDIDATE	57	50	55	69	47	54	53	57	66	71



October 2 – 10, 2024 N=1900 (+/- 2.25%)

Q24: Here are policies that candidates running for office in 2024 might support. Would you be more likely or less likely to vote for a candidate if they support: Q24a. Passing a law to guarantee access to abortion for women who need it

	Total	2ndGen	3rdGen	PR+FBorn	MX	PR	Cuban	CentAm	SouthAm	NonFL PRs	OthLat
Much more likely to vote for this candidate	51	54	50	49	51	51	45	52	53	52	51
Somewhat more likely to vote for this candidate	27	26	26	31	28	28	30	22	25	28	24
Somewhat LESS likely to vote for this candidate	11	11	14	9	12	11	10	14	8	11	13
Much less likely to vote for this candidate	10	9	11	11	9	9	15	11	14	8	12
TOTAL MORE LIKE VOTE FOR CANDIDATE	78	80	75	80	79	80	75	75	78	81	75
TOTAL LESS LIKELY TO VOTE FOR CANDIDATE	22	20	25	20	21	20	25	25	22	19	25

Q24b. Creating a path to citizenship for undocumented immigrants who are living in the U.S.

	Total	2ndGen	3rdGen	PR+FBorn	MX	PR	Cuban	CentAm	SouthAm	NonFL PRs	OthLat
Much more likely to vote for this candidate	46	46	38	57	49	43	43	49	45	44	45
Somewhat more likely to vote for this candidate	29	30	29	26	30	27	27	25	31	26	27
Somewhat LESS likely to vote for this candidate	13	13	16	8	11	16	16	15	10	17	13
Much less likely to vote for this candidate	12	10	17	8	10	14	13	11	15	14	15
TOTAL MORE LIKE VOTE FOR CANDIDATE	75	76	67	83	79	70	71	74	75	70	72
TOTAL LESS LIKELY TO VOTE FOR CANDIDATE	25	24	33	17	21	30	29	26	25	30	28

Q24c. Increasing funding and agents for border security

	Total	2ndGen	3rdGen	PR+FBorn	MX	PR	Cuban	CentAm	SouthAm	NonFL PRs	OthLat
Much more likely to vote for this candidate	42	39	44	43	41	42	53	33	42	43	43
Somewhat more likely to vote for this candidate	36	37	34	35	38	34	25	36	42	33	35
Somewhat LESS likely to vote for this candidate	15	15	15	14	14	16	17	21	10	17	14
Much less likely to vote for this candidate	7	8	7	7	7	8	5	11	6	8	8
TOTAL MORE LIKE VOTE FOR CANDIDATE	78	77	78	79	79	76	77	69	84	76	78
TOTAL LESS LIKELY TO VOTE FOR CANDIDATE	22	23	22	21	21	24	23	31	16	24	22

Q24d. Implementing a plan called Project 2025 to restructure the government to give the president new powers to rule without Congress, use the Federal Government to prosecute people who oppose the president, and implement unlimited executive orders without Congressional approval

		•					_	-	-		
	Total	2ndGen	3rdGen	PR+FBorn	MX	PR	Cuban	CentAm	SouthAm	NonFL PRs	OthLat
Much more likely to vote for this candidate	22	23	24	18	22	22	27	22	19	22	22
Somewhat more likely to vote for this candidate	21	21	21	20	20	23	16	24	22	23	21
Somewhat LESS likely to vote for this candidate	17	18	17	16	18	15	24	16	11	15	14
Much less likely to vote for this candidate	40	38	38	47	40	39	33	39	48	40	42
TOTAL MORE LIKE VOTE FOR CANDIDATE	43	44	46	38	42	45	43	45	40	46	43
TOTAL LESS LIKELY TO VOTE FOR CANDIDATE	57	56	54	62	58	55	57	55	60	54	57





October 2 – 10, 2024 N=1900 (+/- 2.25%)

Q24e. [SPLIT A] Canceling student loans for those with incomes under \$125,000

	Total	Men	Women	EnglishHH	BilingualHH	SpanishHH	<=HS	SomeColl	4yrDeg
Much more likely to vote for this candidate	45	41	49	38	45	50	42	44	52
Somewhat more likely to vote for this candidate	28	28	27	29	33	23	29	29	23
Somewhat LESS likely to vote for this candidate	14	16	13	13	12	16	14	14	14
Much less likely to vote for this candidate	13	15	12	19	11	12	14	13	11
TOTAL MORE LIKE VOTE FOR CANDIDATE	73	70	76	67	77	73	71	73	75
TOTAL LESS LIKELY TO VOTE FOR CANDIDATE	27	30	24	33	23	27	29	27	25

Q24f. [SPLIT B] A permanent ceasefire to end the Israel-Hamas war

	Total	Men	Women	EnglishHH	BilingualHH	SpanishHH	<=HS	SomeColl	4yrDeg
Much more likely to vote for this candidate	50	47	53	45	46	55	45	53	53
Somewhat more likely to vote for this candidate	32	34	30	33	36	29	33	30	34
Somewhat LESS likely to vote for this candidate	11	13	10	13	13	9	15	12	6
Much less likely to vote for this candidate	7	6	7	9	5	7	7	5	7
TOTAL MORE LIKE VOTE FOR CANDIDATE	82	81	83	78	82	84	78	83	87
TOTAL LESS LIKELY TO VOTE FOR CANDIDATE	18	19	17	22	18	16	22	17	13

Q24g. [SPLIT A] Cutting income taxes for middle-class families but raising income taxes on big corporations and billionaires

		_		• .					
	Total	Men	Women	EnglishHH	BilingualHH	SpanishHH	<=HS	SomeColl	4yrDeg
Much more likely to vote for this candidate	55	54	56	52	51	60	57	52	57
Somewhat more likely to vote for this candidate	28	31	26	25	31	29	26	30	29
Somewhat LESS likely to vote for this candidate	9	9	9	11	11	6	8	10	7
Much less likely to vote for this candidate	8	7	9	13	7	6	8	8	7
TOTAL MORE LIKE VOTE FOR CANDIDATE	84	85	83	76	82	89	83	82	86
TOTAL LESS LIKELY TO VOTE FOR CANDIDATE	16	15	17	24	18	11	17	18	14

Q24h. [SPLIT B] Extending child tax credits for families with children

	Total	Men	Women	EnglishHH	BilingualHH	SpanishHH	<=HS	SomeColl	4yrDeg
Much more likely to vote for this candidate	51	46	56	44	48	56	49	51	53
Somewhat more likely to vote for this candidate	30	31	30	32	32	29	30	31	31
Somewhat LESS likely to vote for this candidate	11	13	8	13	14	7	12	12	7
Much less likely to vote for this candidate	8	10	6	11	6	8	9	6	9
TOTAL MORE LIKE VOTE FOR CANDIDATE	81	77	86	76	80	85	79	82	84
TOTAL LESS LIKELY TO VOTE FOR CANDIDATE	19	23	14	24	20	15	21	18	16





October 2 – 10, 2024 N=1900 (+/- 2.25%)

Q24e. [SPLIT A] Canceling student loans for those with incomes under \$125,000

	Total	18-29	30-49	50+	M18-29	W18-29	M30-49	W30-49	M50+	W50+
Much more likely to vote for this candidate	45	48	49	36	45	51	44	54	30	39
Somewhat more likely to vote for this candidate	28	29	26	30	27	30	30	22	27	31
Somewhat LESS likely to vote for this candidate	14	13	14	15	15	11	15	13	18	13
Much less likely to vote for this candidate	13	11	11	20	13	8	12	11	25	16
TOTAL MORE LIKE VOTE FOR CANDIDATE	73	76	75	65	72	81	73	77	57	71
TOTAL LESS LIKELY TO VOTE FOR CANDIDATE	27	24	25	35	28	19	27	23	43	29

Q24f. [SPLIT B] A permanent ceasefire to end the Israel-Hamas war

	Total	18-29	30-49	50+	M18-29	W18-29	M30-49	W30-49	M50+	W50+
Much more likely to vote for this candidate	50	49	49	53	47	55	46	52	50	55
Somewhat more likely to vote for this candidate	32	27	34	34	33	16	36	32	34	34
Somewhat LESS likely to vote for this candidate	11	18	10	7	16	21	12	8	9	6
Much less likely to vote for this candidate	7	6	8	6	5	8	6	8	7	5
TOTAL MORE LIKE VOTE FOR CANDIDATE	82	76	83	87	80	71	82	84	83	89
TOTAL LESS LIKELY TO VOTE FOR CANDIDATE	18	24	17	13	20	29	18	16	17	11

Q24g. [SPLIT A] Cutting income taxes for middle-class families but raising income taxes on big corporations and billionaires

,		_			•					
	Total	18-29	30-49	50+	M18-29	W18-29	M30-49	W30-49	M50+	W50+
Much more likely to vote for this candidate	55	55	57	52	58	51	54	60	48	55
Somewhat more likely to vote for this candidate	28	27	29	30	25	29	32	26	36	25
Somewhat LESS likely to vote for this candidate	9	11	7	10	10	12	8	5	9	11
Much less likely to vote for this candidate	8	7	8	8	8	7	6	9	7	9
TOTAL MORE LIKE VOTE FOR CANDIDATE	84	82	86	82	83	81	86	85	84	81
TOTAL LESS LIKELY TO VOTE FOR CANDIDATE	16	18	14	18	17	19	14	15	16	19

Q24h. [SPLIT B] Extending child tax credits for families with children

	Total	18-29	30-49	50+	M18-29	W18-29	M30-49	W30-49	M50+	W50+
Much more likely to vote for this candidate	51	41	53	59	35	52	50	55	57	60
Somewhat more likely to vote for this candidate	30	34	29	29	38	27	29	29	24	32
Somewhat LESS likely to vote for this candidate	11	18	9	6	19	15	9	9	11	2
Much less likely to vote for this candidate	8	7	9	7	8	6	11	7	8	6
TOTAL MORE LIKE VOTE FOR CANDIDATE	81	75	82	88	73	79	79	84	81	91
TOTAL LESS LIKELY TO VOTE FOR CANDIDATE	19	25	18	12	27	21	21	16	19	9



October 2 – 10, 2024 N=1900 (+/- 2.25%)

Q24e. [SPLIT A] Canceling student loans for those with incomes under \$125,000

	Total	2ndGen	3rdGen	PR+FBorn	MX	PR	Cuban	CentAm	SouthAm	NonFL PRs	OthLat
Much more likely to vote for this candidate	45	49	45	42	45	50	44	43	37	52	46
Somewhat more likely to vote for this candidate	28	27	28	29	28	25	22	28	39	24	29
Somewhat LESS likely to vote for this candidate	14	14	13	16	13	14	18	19	12	13	14
Much less likely to vote for this candidate	13	11	15	14	14	11	16	10	12	10	11
TOTAL MORE LIKE VOTE FOR CANDIDATE	73	76	72	71	72	75	66	71	76	76	75
TOTAL LESS LIKELY TO VOTE FOR CANDIDATE	27	24	28	29	28	25	34	29	24	24	25

Q24f. [SPLIT B] A permanent ceasefire to end the Israel-Hamas war

	Total	2ndGen	3rdGen	PR+FBorn	MX	PR	Cuban	CentAm	SouthAm	NonFL PRs	OthLat
Much more likely to vote for this candidate	50	49	47	55	51	50	38	42	57	49	55
Somewhat more likely to vote for this candidate	32	30	35	31	33	29	42	33	28	29	27
Somewhat LESS likely to vote for this candidate	11	13	11	9	10	13	12	17	8	15	9
Much less likely to vote for this candidate	7	8	7	5	6	8	7	9	7	8	9
TOTAL MORE LIKE VOTE FOR CANDIDATE	82	79	82	86	84	79	81	75	85	78	82
TOTAL LESS LIKELY TO VOTE FOR CANDIDATE	18	21	18	14	16	21	19	25	15	22	18

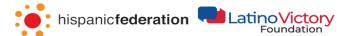
Q24g. [SPLIT A] Cutting income taxes for middle-class families but raising income taxes on big corporations and billionaires

,		_			•						
	Total	2ndGen	3rdGen	PR+FBorn	MX	PR	Cuban	CentAm	SouthAm	NonFL PRs	OthLat
Much more likely to vote for this candidate	55	56	53	58	59	56	46	54	40	56	55
Somewhat more likely to vote for this candidate	28	29	29	27	27	25	38	30	43	24	27
Somewhat LESS likely to vote for this candidate	9	9	9	7	8	10	5	15	6	11	9
Much less likely to vote for this candidate	8	6	9	9	7	8	11	2	10	9	9
TOTAL MORE LIKE VOTE FOR CANDIDATE	84	85	81	84	85	81	83	83	83	80	82
TOTAL LESS LIKELY TO VOTE FOR CANDIDATE	16	15	19	16	15	19	17	17	17	20	18

Q24h. [SPLIT B] Extending child tax credits for families with children

	Total	2ndGen	3rdGen	PR+FBorn	MX	PR	Cuban	CentAm	SouthAm	NonFL PRs	OthLat
Much more likely to vote for this candidate	51	50	48	55	50	55	52	35	55	58	49
Somewhat more likely to vote for this candidate	30	29	33	29	32	28	28	40	27	25	30
Somewhat LESS likely to vote for this candidate	11	14	10	7	11	9	13	17	8	9	12
Much less likely to vote for this candidate	8	6	10	9	7	8	8	9	10	8	10
TOTAL MORE LIKE VOTE FOR CANDIDATE	81	80	80	84	82	83	80	74	82	83	79
TOTAL LESS LIKELY TO VOTE FOR CANDIDATE	19	20	20	16	18	17	20	26	18	17	21





October 2 – 10, 2024 N=1900 (+/- 2.25%)

Q24k. [SPLIT A] Passing sensible gun control that includes banning assault rifles nationwide

	Total	Men	Women	EnglishHH	BilingualHH	SpanishHH	<=HS	SomeColl	4yrDeg
Much more likely to vote for this candidate	47	43	51	35	46	54	42	47	53
Somewhat more likely to vote for this candidate	28	27	28	32	29	24	31	28	22
Somewhat LESS likely to vote for this candidate	13	15	11	18	13	11	13	12	16
Much less likely to vote for this candidate	12	15	9	15	11	11	13	13	9
TOTAL MORE LIKE VOTE FOR CANDIDATE	75	70	80	67	76	78	74	76	75
TOTAL LESS LIKELY TO VOTE FOR CANDIDATE	25	30	20	33	24	22	26	24	25

Q24I. [SPLIT B] Increasing regulations that seek to reduce pollution and effects of climate change

	Total	Men	Women	EnglishHH	BilingualHH	SpanishHH	<=HS	SomeColl	4yrDeg
Much more likely to vote for this candidate	49	45	53	41	45	55	45	49	55
Somewhat more likely to vote for this candidate	33	33	32	33	35	31	34	35	29
Somewhat LESS likely to vote for this candidate	11	14	7	13	13	8	13	11	8
Much less likely to vote for this candidate	8	8	8	13	6	6	9	6	8
TOTAL MORE LIKE VOTE FOR CANDIDATE	82	78	86	74	80	86	78	84	84
TOTAL LESS LIKELY TO VOTE FOR CANDIDATE	18	22	14	26	20	14	22	16	16

Q24m. [SPLIT A] Capping the price of insulin at \$35 per month

	Total	Men	Women	EnglishHH	BilingualHH	SpanishHH	<=HS	SomeColl	4yrDeg
Much more likely to vote for this candidate	53	49	56	48	53	55	52	50	58
Somewhat more likely to vote for this candidate	33	34	32	35	33	32	31	37	30
Somewhat LESS likely to vote for this candidate	10	12	7	10	10	9	11	8	10
Much less likely to vote for this candidate	5	5	5	6	5	4	7	5	1
TOTAL MORE LIKE VOTE FOR CANDIDATE	86	83	88	84	86	87	82	87	88
TOTAL LESS LIKELY TO VOTE FOR CANDIDATE	14	17	12	16	14	13	18	13	12

Q24n. [SPLIT B] Expanding and strengthening the Affordable Care Act, also known as Obamacare

	Total	Men	Women	EnglishHH	BilingualHH	SpanishHH	<=HS	SomeColl	4yrDeg
Much more likely to vote for this candidate	54	51	57	46	44	64	52	52	59
Somewhat more likely to vote for this candidate	25	27	23	22	31	23	27	25	24
Somewhat LESS likely to vote for this candidate	12	10	13	18	14	7	14	13	7
Much less likely to vote for this candidate	9	11	7	15	11	5	8	10	10
TOTAL MORE LIKE VOTE FOR CANDIDATE	79	78	80	68	75	87	79	76	83
TOTAL LESS LIKELY TO VOTE FOR CANDIDATE	21	22	20	32	25	13	21	24	17



October 2 – 10, 2024 N=1900 (+/- 2.25%)

Q24k. [SPLIT A] Passing sensible gun control that includes banning assault rifles nationwide

	Total	18-29	30-49	50+	M18-29	W18-29	M30-49	W30-49	M50+	W50+
Much more likely to vote for this candidate	47	40	50	48	39	42	46	54	39	54
Somewhat more likely to vote for this candidate	28	30	27	26	28	33	28	27	24	27
Somewhat LESS likely to vote for this candidate	13	19	10	12	19	20	11	9	16	9
Much less likely to vote for this candidate	12	10	12	14	13	5	15	10	20	10
TOTAL MORE LIKE VOTE FOR CANDIDATE	75	71	78	74	68	75	74	82	64	81
TOTAL LESS LIKELY TO VOTE FOR CANDIDATE	25	29	22	26	32	25	26	18	36	19

Q24I. [SPLIT B] Increasing regulations that seek to reduce pollution and effects of climate change

	Total	18-29	30-49	50+	M18-29	W18-29	M30-49	W30-49	M50+	W50+
Much more likely to vote for this candidate	49	51	47	51	47	58	42	53	50	51
Somewhat more likely to vote for this candidate	33	32	33	33	33	30	35	30	28	37
Somewhat LESS likely to vote for this candidate	11	12	11	8	15	6	15	7	10	7
Much less likely to vote for this candidate	8	6	8	8	5	6	7	9	13	6
TOTAL MORE LIKE VOTE FOR CANDIDATE	82	82	80	84	79	88	77	83	78	88
TOTAL LESS LIKELY TO VOTE FOR CANDIDATE	18	18	20	16	21	12	23	17	22	12

Q24m. [SPLIT A] Capping the price of insulin at \$35 per month

	Total	18-29	30-49	50+	M18-29	W18-29	M30-49	W30-49	M50+	W50+
Much more likely to vote for this candidate	53	49	53	56	44	54	53	53	47	61
Somewhat more likely to vote for this candidate	33	30	33	35	33	28	33	33	38	33
Somewhat LESS likely to vote for this candidate	10	16	9	5	17	15	10	7	10	2
Much less likely to vote for this candidate	5	4	5	4	6	2	4	6	4	4
TOTAL MORE LIKE VOTE FOR CANDIDATE	86	80	86	91	77	82	86	87	86	94
TOTAL LESS LIKELY TO VOTE FOR CANDIDATE	14	20	14	9	23	18	14	13	14	6

Q24n. [SPLIT B] Expanding and strengthening the Affordable Care Act, also known as Obamacare

Total	18-29	30-49	50+	M18-29	W18-29	M30-49	W30-49	M50+	W50+
54	51	53	59	47	58	52	54	57	60
25	30	24	23	32	25	25	23	23	22
12	11	14	7	10	13	13	15	4	9
9	8	9	11	10	4	11	8	16	9
79	81	77	82	79	83	76	77	80	82
21	19	23	18	21	17	24	23	20	18
	54 25 12 9	54 51 25 30 12 11 9 8 79 81	54 51 53 25 30 24 12 11 14 9 8 9 79 81 77	54 51 53 59 25 30 24 23 12 11 14 7 9 8 9 11 79 81 77 82	54 51 53 59 47 25 30 24 23 32 12 11 14 7 10 9 8 9 11 10 79 81 77 82 79	54 51 53 59 47 58 25 30 24 23 32 25 12 11 14 7 10 13 9 8 9 11 10 4 79 81 77 82 79 83	54 51 53 59 47 58 52 25 30 24 23 32 25 25 12 11 14 7 10 13 13 9 8 9 11 10 4 11 79 81 77 82 79 83 76	54 51 53 59 47 58 52 54 25 30 24 23 32 25 25 23 12 11 14 7 10 13 13 15 9 8 9 11 10 4 11 8 79 81 77 82 79 83 76 77	54 51 53 59 47 58 52 54 57 25 30 24 23 32 25 25 23 23 12 11 14 7 10 13 13 15 4 9 8 9 11 10 4 11 8 16 79 81 77 82 79 83 76 77 80



October 2 – 10, 2024 N=1900 (+/- 2.25%)

Q24k. [SPLIT A] Passing sensible gun control that includes banning assault rifles nationwide

	Total	2ndGen	3rdGen	PR+FBorn	MX	PR	Cuban	CentAm	SouthAm	NonFL PRs	OthLat
Much more likely to vote for this candidate	47	44	43	57	48	46	47	48	38	48	54
Somewhat more likely to vote for this candidate	28	30	30	23	32	24	17	35	25	23	22
Somewhat LESS likely to vote for this candidate	13	14	14	11	9	19	21	10	22	18	11
Much less likely to vote for this candidate	12	12	14	9	12	11	15	8	15	12	13
TOTAL MORE LIKE VOTE FOR CANDIDATE	75	74	72	80	79	70	64	82	63	70	76
TOTAL LESS LIKELY TO VOTE FOR CANDIDATE	25	26	28	20	21	30	36	18	37	30	24

Q24I. [SPLIT B] Increasing regulations that seek to reduce pollution and effects of climate change

	Total	2ndGen	3rdGen	PR+FBorn	MX	PR	Cuban	CentAm	SouthAm	NonFL PRs	OthLat
Much more likely to vote for this candidate	49	48	46	54	53	46	45	44	49	48	40
Somewhat more likely to vote for this candidate	33	33	30	36	31	32	31	33	39	31	39
Somewhat LESS likely to vote for this candidate	11	12	13	6	10	11	15	12	5	11	17
Much less likely to vote for this candidate	8	8	10	4	6	10	9	11	6	10	5
TOTAL MORE LIKE VOTE FOR CANDIDATE	82	80	76	90	84	78	76	77	88	79	79
TOTAL LESS LIKELY TO VOTE FOR CANDIDATE	18	20	24	10	16	22	24	23	12	21	21

Q24m. [SPLIT A] Capping the price of insulin at \$35 per month

	Total	2ndGen	3rdGen	PR+FBorn	MX	PR	Cuban	CentAm	SouthAm	NonFL PRs	OthLat
Much more likely to vote for this candidate	53	52	51	56	55	52	47	50	41	53	58
Somewhat more likely to vote for this candidate	33	34	33	32	32	31	30	35	47	29	35
Somewhat LESS likely to vote for this candidate	10	10	11	8	9	10	14	11	10	11	4
Much less likely to vote for this candidate	5	4	5	4	4	6	8	3	3	7	3
TOTAL MORE LIKE VOTE FOR CANDIDATE	86	86	84	88	86	83	77	85	87	82	93
TOTAL LESS LIKELY TO VOTE FOR CANDIDATE	14	14	16	12	14	17	23	15	13	18	7

Q24n. [SPLIT B] Expanding and strengthening the Affordable Care Act, also known as Obamacare

	Total	2ndGen	3rdGen	PR+FBorn	MX	PR	Cuban	CentAm	SouthAm	NonFL PRs	OthLat
Much more likely to vote for this candidate	54	52	47	65	57	53	50	44	52	54	54
Somewhat more likely to vote for this candidate	25	28	26	21	24	22	28	34	28	21	28
Somewhat LESS likely to vote for this candidate	12	13	14	8	11	16	9	8	7	16	10
Much less likely to vote for this candidate	9	8	13	6	8	9	14	13	12	9	8
TOTAL MORE LIKE VOTE FOR CANDIDATE	79	79	73	86	81	75	78	78	80	76	82
TOTAL LESS LIKELY TO VOTE FOR CANDIDATE	21	21	27	14	19	25	22	22	20	24	18



October 2 – 10, 2024 N=1900 (+/- 2.25%)

Q240. Passing a law to guarantee equal rights to marriage for gay and lesbian couples

	Total	Men	Women	EnglishHH	BilingualHH	SpanishHH	<=HS	SomeColl	4yrDeg
Much more likely to vote for this candidate	39	35	42	37	36	41	37	39	41
Somewhat more likely to vote for this candidate	31	33	31	30	35	30	33	30	31
Somewhat LESS likely to vote for this candidate	16	16	15	15	16	15	16	16	15
Much less likely to vote for this candidate	14	16	12	18	13	13	14	15	13
TOTAL MORE LIKE VOTE FOR CANDIDATE	70	68	72	67	71	71	70	69	72
TOTAL LESS LIKELY TO VOTE FOR CANDIDATE	30	32	28	33	29	29	30	31	28

Q25: Okay, now thinking about different policy issues, please indicate who you trust more on each policy issue, Kamala Harris or Donald Trump.

Q25a. Ensure access to abortion and reproductive rights for women to make their own choices

	Total	Men	Women	EnglishHH	BilingualHH	SpanishHH	<=HS	SomeColl	4yrDeg
Trust Kamala Harris more	63	59	67	59	62	67	61	63	66
Trust Donald Trump more	23	28	18	26	26	20	24	23	23
Neither of them / don't know	13	13	14	15	12	14	15	13	11

Q25b. Creating better paying jobs for working and middle class Americans

	Total	Men	Women	EnglishHH	BilingualHH	SpanishHH	<=HS	SomeColl	4yrDeg
Trust Kamala Harris more	55	50	60	49	54	59	54	54	57
Trust Donald Trump more	36	43	29	39	39	32	35	37	36
Neither of them / don't know	9	7	11	12	7	9	11	9	7

Q25c. Holding corporations accountable for high costs

	Total	Men	Women	EnglishHH	BilingualHH	SpanishHH	<=HS	SomeColl	4yrDeg
Trust Kamala Harris more	57	51	62	49	57	60	56	55	59
Trust Donald Trump more	30	36	24	34	32	26	28	31	30
Neither of them / don't know	14	13	14	17	11	14	16	13	11

Q25d. Combating climate change and reducing pollution

	Total	Men	Women	EnglishHH	BilingualHH	SpanishHH	<=HS	SomeColl	4yrDeg
Trust Kamala Harris more	57	54	61	50	56	61	54	57	62
Trust Donald Trump more	25	29	21	27	28	22	25	26	23
Neither of them / don't know	18	18	18	23	16	17	21	17	15



October 2 – 10, 2024 N=1900 (+/- 2.25%)

Q24o. Passing a law to guarantee equal rights to marriage for gay and lesbian couples

	Total	18-29	30-49	50+	M18-29	W18-29	M30-49	W30-49	M50+	W50+
Much more likely to vote for this candidate	39	44	37	36	40	49	33	41	31	39
Somewhat more likely to vote for this candidate	31	30	33	30	31	29	34	32	32	29
Somewhat LESS likely to vote for this candidate	16	17	15	16	17	16	16	14	15	16
Much less likely to vote for this candidate	14	9	15	18	11	6	17	13	22	15
TOTAL MORE LIKE VOTE FOR CANDIDATE	70	74	70	66	71	78	67	73	63	68
TOTAL LESS LIKELY TO VOTE FOR CANDIDATE	30	26	30	34	29	22	33	27	37	32

Q25: Okay, now thinking about different policy issues, please indicate who you trust more on each policy issue, Kamala Harris or Donald Trump.

Q25a. Ensure access to abortion and reproductive rights for women to make their own choices

	Total	18-29	30-49	50+	M18-29	W18-29	M30-49	W30-49	M50+	W50+
Trust Kamala Harris more	63	61	64	64	56	68	60	69	63	65
Trust Donald Trump more	23	28	23	19	32	22	28	18	22	16
Neither of them / don't know	13	12	13	17	12	10	13	13	15	18

Q25b. Creating better paying jobs for working and middle class Americans

	Total	18-29	30-49	50+	M18-29	W18-29	M30-49	W30-49	M50+	W50+
Trust Kamala Harris more	55	53	54	58	50	58	48	60	53	62
Trust Donald Trump more	36	39	37	31	43	33	44	29	39	27
Neither of them / don't know	9	8	9	10	6	9	8	11	8	12

Q25c. Holding corporations accountable for high costs

	Total	18-29	30-49	50+	M18-29	W18-29	M30-49	W30-49	M50+	W50+
Trust Kamala Harris more	57	54	57	60	49	61	51	63	58	61
Trust Donald Trump more	30	34	30	25	39	26	35	24	30	22
Neither of them / don't know	14	13	13	16	12	13	14	13	12	18

Q25d. Combating climate change and reducing pollution

	Total	18-29	30-49	50+	M18-29	W18-29	M30-49	W30-49	M50+	W50+
Trust Kamala Harris more	57	54	58	59	50	61	55	61	56	60
Trust Donald Trump more	25	30	24	21	34	25	28	20	23	20
Neither of them / don't know	18	16	18	20	16	14	17	19	21	20



October 2 – 10, 2024 N=1900 (+/- 2.25%)

Q240. Passing a law to guarantee equal rights to marriage for gay and lesbian couples

	Total	2ndGen	3rdGen	PR+FBorn	MX	PR	Cuban	CentAm	SouthAm	NonFL PRs	OthLat
Much more likely to vote for this candidate	39	41	38	37	41	39	39	32	41	41	31
Somewhat more likely to vote for this candidate	31	31	32	31	32	31	28	35	25	30	38
Somewhat LESS likely to vote for this candidate	16	15	15	17	15	15	15	24	14	15	16
Much less likely to vote for this candidate	14	13	15	15	12	16	18	10	20	14	16
TOTAL MORE LIKE VOTE FOR CANDIDATE	70	72	70	68	73	69	67	66	66	70	69
TOTAL LESS LIKELY TO VOTE FOR CANDIDATE	30	28	30	32	27	31	33	34	34	30	31

Q25: Okay, now thinking about different policy issues, please indicate who you trust more on each policy issue, Kamala Harris or Donald Trump.

Q25a. Ensure access to abortion and reproductive rights for women to make their own choices

	Total	2ndGen	3rdGen	PR+FBorn	MX	PR	Cuban	CentAm	SouthAm	NonFL PRs	OthLat
Trust Kamala Harris more	63	66	59	65	67	61	54	61	55	64	63
Trust Donald Trump more	23	22	27	20	19	27	35	25	30	25	19
Neither of them / don't know	13	12	13	15	14	11	11	13	15	11	19

Q25b. Creating better paying jobs for working and middle class Americans

	Total	2ndGen	3rdGen	PR+FBorn	MX	PR	Cuban	CentAm	SouthAm	NonFL PRs	OthLat
Trust Kamala Harris more	55	56	51	60	57	56	43	59	49	59	52
Trust Donald Trump more	36	36	42	29	33	36	51	32	41	33	36
Neither of them / don't know	9	8	8	12	9	8	6	9	10	7	12

Q25c. Holding corporations accountable for high costs

	Total	2ndGen	3rdGen	PR+FBorn	MX	PR	Cuban	CentAm	SouthAm	NonFL PRs	OthLat
Trust Kamala Harris more	57	58	54	59	59	59	42	57	49	61	56
Trust Donald Trump more	30	29	35	23	27	29	44	30	33	28	29
Neither of them / don't know	14	13	12	17	14	12	14	13	18	11	15

Q25d. Combating climate change and reducing pollution

	Total	2ndGen	3rdGen	PR+FBorn	MX	PR	Cuban	CentAm	SouthAm	NonFL PRs	OthLat
Trust Kamala Harris more	57	58	53	62	60	56	46	57	58	58	56
Trust Donald Trump more	25	23	30	20	22	28	39	27	25	27	21
Neither of them / don't know	18	18	17	19	19	16	16	16	17	15	23



October 2 – 10, 2024 N=1900 (+/- 2.25%)

Q25e. Providing a path to citizenship for undocumented immigrants who have lived and worked in the United States for a long time

	Total	Men	Women	EnglishHH	BilingualHH	SpanishHH	<=HS	SomeColl	4yrDeg
Trust Kamala Harris more	64	60	68	58	63	67	65	62	63
Trust Donald Trump more	23	27	19	25	24	21	21	23	26
Neither of them / don't know	14	13	14	18	13	12	14	14	11

Q25f. Addressing border security at the U.S. - Mexico border

	Total	Men	Women	EnglishHH	BilingualHH	SpanishHH	<=HS	SomeColl	4yrDeg
Trust Kamala Harris more	46	41	52	40	46	50	45	44	50
Trust Donald Trump more	42	49	35	44	45	39	39	44	43
Neither of them / don't know	12	10	13	16	9	12	15	12	7

Q25g. Ensure access to affordable health care for everyone

	Total	Men	Women	EnglishHH	BilingualHH	SpanishHH	<=HS	SomeColl	4yrDeg
Trust Kamala Harris more	60	55	65	51	58	65	60	59	61
Trust Donald Trump more	28	34	22	31	31	24	26	29	29
Neither of them / don't know	12	11	13	18	11	10	14	12	10

Q25h. Protect equal rights for the gay, lesbian and entire LGBTQ community

	Total	Men	Women	EnglishHH	BilingualHH	SpanishHH	<=HS	SomeColl	4yrDeg
Trust Kamala Harris more	60	56	64	57	60	62	59	60	63
Trust Donald Trump more	21	25	17	21	24	18	19	22	21
Neither of them / don't know	19	19	19	22	16	20	22	18	16

Q26: Below are a few statements that Hispanic and Latino voters have made about the candidates running for both federal and state office positions. How much do you agree or disagree with each statement?

Q26a. Candidates understand the issues and needs of Latinos like me

	Total	Men	Women	EnglishHH	BilingualHH	SpanishHH	<=HS	SomeColl	4yrDeg
Strongly agree	36	37	35	30	35	39	38	32	38
Somewhat agree	41	42	40	44	43	37	38	43	41
Somewhat disagree	17	16	18	18	17	16	18	18	15
Strongly disagree	6	5	7	8	4	7	6	6	6
TOTAL AGREE	77	79	75	74	79	77	76	76	79
TOTAL DISAGREE	23	21	25	26	21	23	24	24	21



October 2 – 10, 2024 N=1900 (+/- 2.25%)

Q25e. Providing a path to citizenship for undocumented immigrants who have lived and worked in the United States for a long time

	Total	18-29	30-49	50+	M18-29	W18-29	M30-49	W30-49	M50+	W50+
Trust Kamala Harris more	64	62	64	64	58	68	60	68	60	67
Trust Donald Trump more	23	25	22	21	30	19	26	19	26	18
Neither of them / don't know	14	13	14	14	12	12	14	13	14	15

Q25f. Addressing border security at the U.S. - Mexico border

	Total	18-29	30-49	50+	M18-29	W18-29	M30-49	W30-49	M50+	W50+
Trust Kamala Harris more	46	44	46	49	40	50	39	53	46	50
Trust Donald Trump more	42	44	42	40	48	37	51	33	44	37
Neither of them / don't know	12	13	11	12	12	13	9	13	10	13

Q25g. Ensure access to affordable health care for everyone

	Total	18-29	30-49	50+	M18-29	W18-29	M30-49	W30-49	M50+	W50+
Trust Kamala Harris more	60	57	61	62	53	63	55	65	57	65
Trust Donald Trump more	28	32	27	26	37	25	32	22	34	21
Neither of them / don't know	12	11	13	12	10	12	12	13	10	14

Q25h. Protect equal rights for the gay, lesbian and entire LGBTQ community

, , , , , , , , , , , , , , , , , , , ,	Total	18-29	30-49	50+	M18-29	W18-29	M30-49	W30-49	M50+	W50+
Trust Kamala Harris more	60	62	60	60	59	66	54	64	56	62
Trust Donald Trump more	21	24	22	15	27	19	26	18	18	13
Neither of them / don't know	19	14	18	25	14	15	19	18	27	25

Q26: Below are a few statements that Hispanic and Latino voters have made about the candidates running for both federal and state office positions. How much do you agree or disagree with each statement?

Q26a. Candidates understand the issues and needs of Latinos like me

	Total	18-29	30-49	50+	M18-29	W18-29	M30-49	W30-49	M50+	W50+
Strongly agree	36	38	38	29	38	39	39	38	31	28
Somewhat agree	41	41	40	43	43	38	41	39	43	42
Somewhat disagree	17	17	16	19	15	18	16	16	16	21
Strongly disagree	6	4	6	9	4	5	5	7	10	9
TOTAL AGREE	77	79	78	72	81	76	79	77	74	70
TOTAL DISAGREE	23	21	22	28	19	24	21	23	26	30



October 2 – 10, 2024 N=1900 (+/- 2.25%)

Q25e. Providing a path to citizenship for undocumented immigrants who have lived and worked in the United States for a long time

	Total	2ndGen	3rdGen	PR+FBorn	MX	PR	Cuban	CentAm	SouthAm	NonFL PRs	OthLat
Trust Kamala Harris more	64	65	60	66	67	64	47	61	60	65	63
Trust Donald Trump more	23	21	27	20	20	24	42	25	22	23	23
Neither of them / don't know	14	14	13	13	13	13	11	14	18	12	15

Q25f. Addressing border security at the U.S. - Mexico border

	Total	2ndGen	3rdGen	PR+FBorn	MX	PR	Cuban	CentAm	SouthAm	NonFL PRs	OthLat
Trust Kamala Harris more	46	46	44	49	49	49	35	43	40	52	40
Trust Donald Trump more	42	42	45	38	39	41	58	45	46	38	44
Neither of them / don't know	12	12	11	13	12	10	8	12	14	10	15

Q25g. Ensure access to affordable health care for everyone

	Total	2ndGen	3rdGen	PR+FBorn	MX	PR	Cuban	CentAm	SouthAm	NonFL PRs	OthLat
Trust Kamala Harris more	60	62	54	64	62	60	48	59	54	61	64
Trust Donald Trump more	28	26	32	25	24	30	45	26	34	29	25
Neither of them / don't know	12	12	14	11	14	10	7	15	12	10	11

Q25h. Protect equal rights for the gay, lesbian and entire LGBTQ community

, , , , , , , , , , , , , , , , , , , ,	Total	2ndGen	3rdGen	PR+FBorn	MX	PR	Cuban	CentAm	SouthAm	NonFL PRs	OthLat
Trust Kamala Harris more	60	64	58	57	63	61	48	57	54	62	58
Trust Donald Trump more	21	19	24	19	17	24	33	25	24	22	18
Neither of them / don't know	19	17	17	24	20	16	19	17	21	15	24

Q26: Below are a few statements that Hispanic and Latino voters have made about the candidates running for both federal and state office positions. How much do you agree or disagree with each statement?

Q26a. Candidates understand the issues and needs of Latinos like me

	Total	2ndGen	3rdGen	PR+FBorn	MX	PR	Cuban	CentAm	SouthAm	NonFL PRs	OthLat
Strongly agree	36	36	38	33	35	39	42	38	26	41	34
Somewhat agree	41	42	40	40	41	43	35	35	45	42	37
Somewhat disagree	17	17	16	19	16	14	17	19	23	12	22
Strongly disagree	6	5	6	8	7	4	6	8	6	5	6
TOTAL AGREE	77	78	78	73	77	82	77	73	71	83	72
TOTAL DISAGREE	23	22	22	27	23	18	23	27	29	17	28



October 2 – 10, 2024 N=1900 (+/- 2.25%)

Q26b. Candidates are making an effort to reach out to me and ask for my vote

	Total	Men	Women	EnglishHH	BilingualHH	SpanishHH	<=HS	SomeColl	4yrDeg
Strongly agree	34	33	34	29	33	36	35	31	35
Somewhat agree	41	44	39	40	46	39	37	42	45
Somewhat disagree	18	17	19	22	16	17	20	19	14
Strongly disagree	7	7	8	9	5	8	8	8	6
TOTAL AGREE	75	77	73	69	78	75	72	73	80
TOTAL DISAGREE	25	23	27	31	22	25	28	27	20

D11: In the past two years, have you ever made a financial donation or contribution to a charity, group or organization? Select all that apply.

, past , , , ,				, , g	- p - 0 - 0 - 0 - 0 - 0 - 0 - 0 - 0 - 0			· -	
	Total	Men	Women	EnglishHH	BilingualHH	SpanishHH	<=HS	SomeColl	4yrDeg
K-12 public or private school	10	9	11	10	12	9	7	10	14
Church or religious organization	24	25	24	17	27	26	19	24	31
Charity or group supporting the Latino or immigrant community	11	12	10	5	14	11	8	10	16
Political party or candidate for office	8	10	6	7	11	7	6	7	12
Charity or group supporting another issue such as women, children, elderly, LGBT, homeless, or other group	16	14	17	14	17	15	12	16	20
Charity or group supporting environment, parks, nature	11	12	10	13	12	10	8	10	16
None of these	52	51	53	59	44	54	61	50	40

D12: In the past two years, have you ever volunteered or donated your time to work or support a charity, group or organization? Select all that apply.

,,,,,,,,,		,				8		1- 1- 7	
	Total	Men	Women	EnglishHH	BilingualHH	SpanishHH	<=HS	SomeColl	4yrDeg
K-12 public or private school	11	10	11	10	12	10	9	10	14
Church or religious organization	20	22	18	13	22	22	17	19	25
Charity or group supporting the Latino or immigrant community	10	11	9	5	13	11	8	10	14
Political party or candidate for office	5	6	4	3	8	4	3	4	7
Charity or group supporting another issue such as women, children, elderly, LGBT, homeless, or other group	11	11	12	10	13	11	9	13	13
Charity or group supporting environment, parks, nature	8	8	8	9	10	6	6	8	10
None of these	58	57	58	65	50	59	64	57	49



October 2 – 10, 2024 N=1900 (+/- 2.25%)

Q26b. Candidates are making an effort to reach out to me and ask for my vote

	Total	18-29	30-49	50+	M18-29	W18-29	M30-49	W30-49	M50+	W50+
Strongly agree	34	33	35	32	31	36	33	36	35	30
Somewhat agree	41	44	41	39	46	42	44	37	41	38
Somewhat disagree	18	17	17	20	18	16	16	18	17	23
Strongly disagree	7	6	8	8	6	6	7	8	7	9
TOTAL AGREE	75	77	75	71	76	78	77	74	76	69
TOTAL DISAGREE	25	23	25	29	24	22	23	26	24	31

D11: In the past two years, have you ever made a financial donation or contribution to a charity, group or organization? Select all that apply.

Direction flat the years, have you ever made a mane	Juli aoile			to a cita	ity, group	or organizat	ioii. Sciece	an that appr	/•	
	Total	18-29	30-49	50+	M18-29	W18-29	M30-49	W30-49	M50+	W50+
K-12 public or private school	10	13	11	5	13	15	9	13	5	5
Church or religious organization	24	24	23	26	23	25	24	22	28	25
Charity or group supporting the Latino or immigrant community	11	14	11	6	13	15	12	10	7	5
Political party or candidate for office	8	10	7	8	11	9	9	5	11	6
Charity or group supporting another issue such as women, children, elderly, LGBT, homeless, or other group	16	18	16	12	17	18	14	18	11	13
Charity or group supporting environment, parks, nature	11	14	11	9	12	17	13	9	10	8
None of these	52	45	54	55	47	42	53	55	52	56

D12: In the past two years, have you ever volunteered or donated your time to work or support a charity, group or organization? Select all that apply.

222 m me past the years, have year ever retainteered		ca your u			on the time in	1, 0				
	Total	18-29	30-49	50+	M18-29	W18-29	M30-49	W30-49	M50+	W50+
K-12 public or private school	11	13	13	5	12	14	11	15	6	5
Church or religious organization	20	22	19	19	25	20	21	18	21	18
Charity or group supporting the Latino or immigrant community	10	16	11	4	14	18	11	10	7	2
Political party or candidate for office	5	7	5	2	8	6	6	4	3	2
Charity or group supporting another issue such as women, children, elderly, LGBT, homeless, or other group	11	16	12	6	16	17	10	13	6	6
Charity or group supporting environment, parks, nature	8	12	7	5	11	13	7	8	8	4
None of these	58	47	58	68	49	44	58	57	65	70



October 2 – 10, 2024 N=1900 (+/- 2.25%)

Q26b. Candidates are making an effort to reach out to me and ask for my vote

	Total	2ndGen	3rdGen	PR+FBorn	MX	PR	Cuban	CentAm	SouthAm	NonFL PRs	OthLat
Strongly agree	34	34	34	32	33	38	31	27	32	41	31
Somewhat agree	41	42	43	38	42	39	44	39	43	37	42
Somewhat disagree	18	17	17	20	18	16	19	22	18	14	18
Strongly disagree	7	6	6	10	7	7	6	12	8	8	9
TOTAL AGREE	75	76	77	70	75	77	75	66	74	78	73
TOTAL DISAGREE	25	24	23	30	25	23	25	34	26	22	27

D11: In the past two years, have you ever made a financial donation or contribution to a charity, group or organization? Select all that apply.

===:											
	Total	2ndGen	3rdGen	PR+FBorn	MX	PR	Cuban	CentAm	SouthAm	NonFL PRs	OthLat
K-12 public or private school	10	11	13	6	11	11	11	7	7	11	7
Church or religious organization	24	26	20	27	22	28	25	23	27	27	23
Charity or group supporting the Latino or immigrant community	11	13	9	9	10	12	13	11	15	13	5
Political party or candidate for office	8	9	10	5	7	9	10	12	8	9	6
Charity or group supporting another issue such as women, children, elderly, LGBT, homeless, or other group	16	15	17	15	13	17	23	16	17	18	19
Charity or group supporting environment, parks, nature	11	10	14	8	11	12	14	7	12	11	7
None of these	52	50	53	52	55	48	45	53	42	47	56

D12: In the past two years, have you ever volunteered or donated your time to work or support a charity, group or organization? Select all that apply.

2221 in the past the feart, have for ever total activities for the feart and the feart											
	Total	2ndGen	3rdGen	PR+FBorn	MX	PR	Cuban	CentAm	SouthAm	NonFL PRs	OthLat
K-12 public or private school	11	10	14	7	10	11	9	11	11	12	13
Church or religious organization	20	21	18	22	19	22	20	21	24	21	15
Charity or group supporting the Latino or immigrant community	10	14	9	7	10	11	11	13	9	12	7
Political party or candidate for office	5	5	7	3	5	6	5	7	2	6	3
Charity or group supporting another issue such as women, children, elderly, LGBT, homeless, or other group	11	12	13	9	9	16	14	11	11	16	14
Charity or group supporting environment, parks, nature	8	7	10	6	7	7	10	12	10	7	8
None of these	58	55	57	61	60	52	59	54	52	52	63

